

Session 5: Market Discussion on Interest Rates and Market

SOA Antitrust Disclaimer
SOA Presentation Disclaimer



Society of Actuaries

2019 SOA Life & Annuity Symposium

May 2019



2019 Outlook

Global growth has downshifted but should remain sturdy

US growth and inflation to moderate

Central bank policy will be focused on accommodation

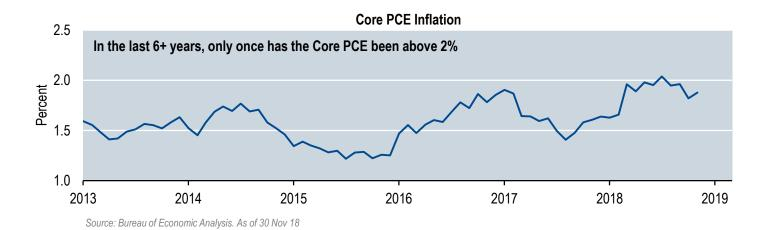
Trade policy poses substantial risks

Spread products should recover relative to Treasuries and sovereign bonds

Emerging markets, though volatile, should outperform



Inflation Refuses to Follow the Script

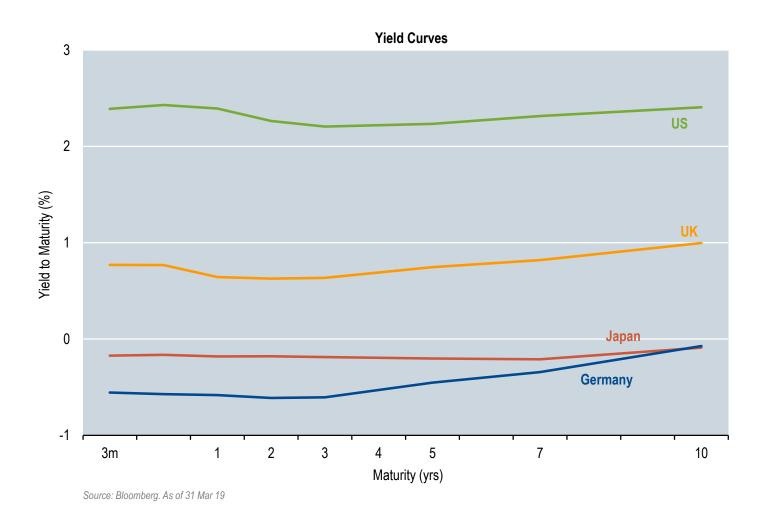


"Ironically, the problem we need to solve these days is the risk of <u>inflation that is persistently too low</u>, rather than too high."

John WilliamsPresident, NY FedDecember 6, 2018



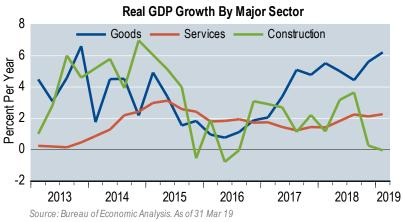
US Interest Rates Remain Attractive Relative to Most of the Developed World





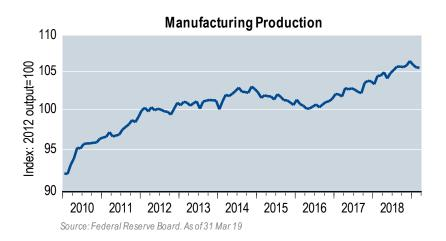
Moderate US Economic Growth to Continue (2.0% – 2.25%)

Better US growth in last two years has been wholly contained in goods-producing sectors: manufacturing and mining (oil).

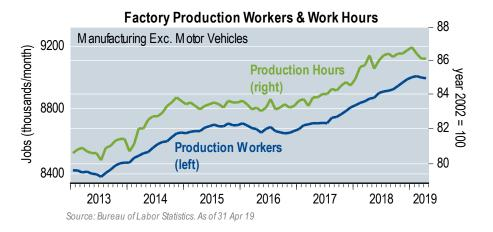


Note: 4-Quarter Growth Rates in Real GDP By Major Sector

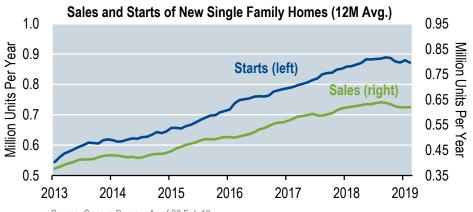
Factory sector rebounding recently after five years of stagnation, so the "late cycle" story is not applicable/relevant.



While manufacturing and oil have slowed some recently, they are still performing better than they did in 2015-16, which was NOT a recession.



Declines in homebuilding are also holding down US growth, but here too, the declines look like an inventory correction, not a rout (starts declining only mildly, sales holding up relatively well).

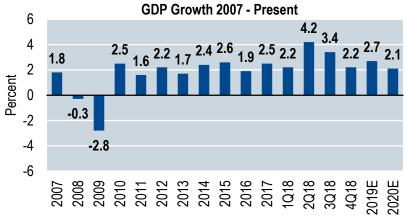


Source: Census Bureau. As of 28 Feb 19

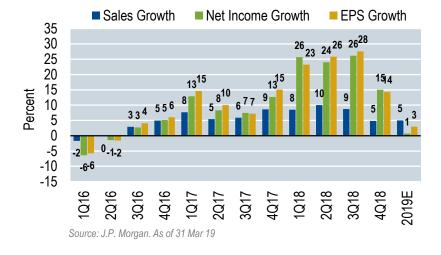


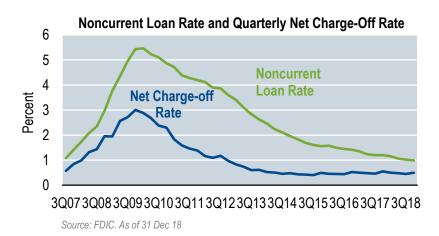
Credit Cycle Has Continued Runway

Economic growth, corporate earnings, bank asset quality and lending standards all remain supportive



Source: Bureau of Economic Analysis (BEA), World Bank, The Conference Board. As of 31 Mar 19





Net Percentage of Domestic Banks Tightening Standards for Commercial and Industrial Loans to Large and Middle-Market Firms 100 Percent (Quarterly, Not Seasonally Adjusted) 80 60 40 20 -20 -40 1994 1998 2002 2006 2010 2014 2018 1990

Source: Federal Reserve Bank of St. Louis. As of 01 Apr 19



Investment-Grade Credit

Spreads 54 bps wider in 2018 provided an opportunity. Subsector overweights still have room to run.

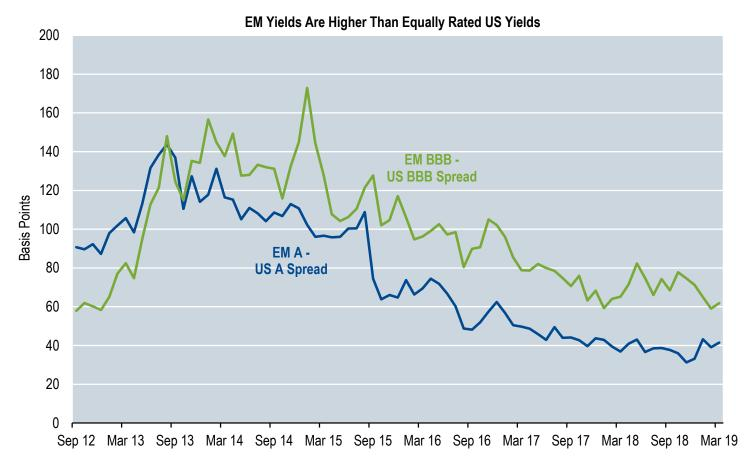


Excess return is the difference between total returns of the security and an implied Treasury portfolio matching the term-structure profile of that security.



Dollar-Denominated Emerging Markets

Wider spread per rating provide a compelling value proposition for insurance companies



Source: Bloomberg Barclays, J.P. Morgan. As of 31 Mar 19



Outlook for Fixed-Income Spread Sectors

- Pessimism and fear held markets hostage for most of 2018. After a strong rebound year to date, what's next?
- Global growth and credit cycle prospects are not as dire as some would suggest
- In our view, "carry" will be the theme in 2019
- We are maintaining our overweight to spread products and looking to take advantage of relative value opportunities across:
 - Bank loans and collateralized loan obligations (CLOs)
 - BBB rated investment-grade credit
 - USD emerging markets



Risk Disclosure

© Western Asset Management Company, LLC 2019. This publication is the property of Western Asset and is intended for the sole use of its clients, consultants, and other intended recipients. It should not be forwarded to any other person. Contents herein should be treated as confidential and proprietary information. This material may not be reproduced or used in any form or medium without express written permission.

Past results are not indicative of future investment results. This publication is for informational purposes only and reflects the current opinions of Western Asset. Information contained herein is believed to be accurate, but cannot be guaranteed. Opinions represented are not intended as an offer or solicitation with respect to the purchase or sale of any security and are subject to change without notice. Statements in this material should not be considered investment advice. Employees and/or clients of Western Asset may have a position in the securities mentioned. This publication has been prepared without taking into account your objectives, financial situation or needs. Before acting on this information, you should consider its appropriateness having regard to your objectives, financial situation or needs. It is your responsibility to be aware of and observe the applicable laws and regulations of your country of residence.

Western Asset Management Company Distribuidora de Títulos e Valores Mobiliários Limitada is authorised and regulated by Comissão de Valores Mobiliários and Banco Central do Brasil. Western Asset Management Company Pty Ltd ABN 41 117 767 923 is the holder of the Australian Financial Services Licence 303160. Western Asset Management Company Pte. Ltd. Co. Reg. No. 200007692R is a holder of a Capital Markets Services Licence for fund management and regulated by the Monetary Authority of Singapore. Western Asset Management Company Ltd is a registered Financial Instruments Business Operator and regulated by the Financial Services Agency of Japan. Western Asset Management Company Limited is authorised and regulated by the Financial Conduct Authority ("FCA"). This communication is intended for distribution to Professional Clients only if deemed to be a financial promotion in the UK and EEA countries as defined by the FCA or MiFID II rules.





Preamble

Rising level of corporate debt a risk to global economy - OECD

Companies around world need to repay or refinance as much as \$4tn over next three years

- » Real risk or fear mongering?
- » Implications for credit risk management?

WHAT COULD GO WRONG?

The \$1.3 trillion loan market that's spooking everyone right now

Sign In

Finance

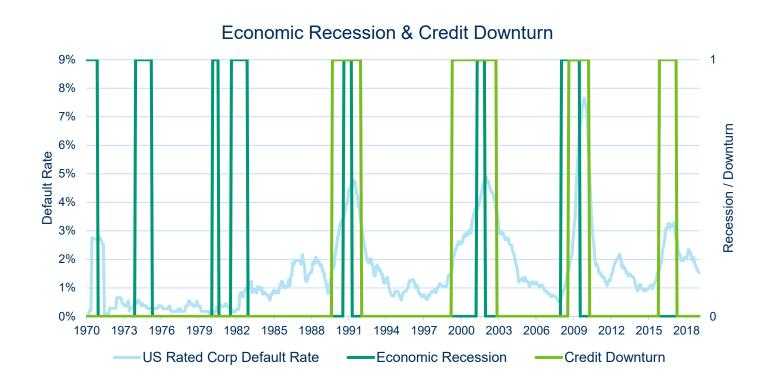
The Bomb That Blew Up in 2008? We're Planting Another One

Collateralized loan obligations may look safe, but they pose risks that are poorly appreciated.

MOODY'S ANALYTICS

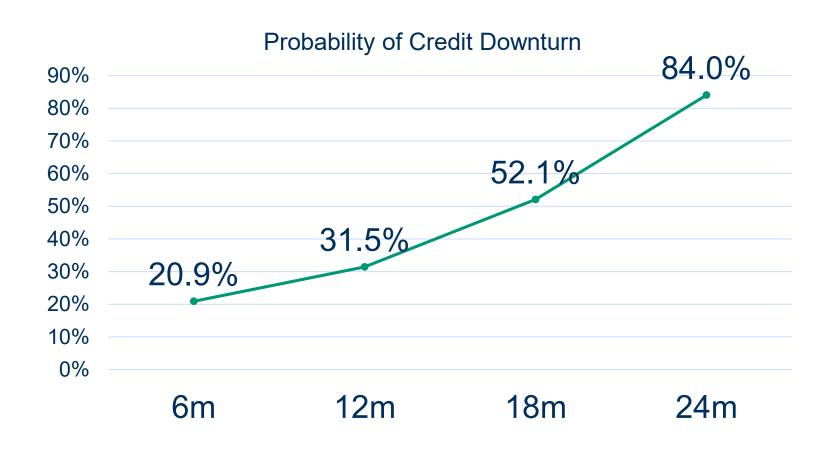
Economic Recessions & Credit Downturns

- 7 Economic Recessions and 4 Credit Downturns since 1970
- Credit Downturns led Economic Recessions in 1989 and 1999.
- The 2015 mild Credit Downturn was industry specific Energy.



Probability of Credit Downturn

Downturn in 6, 12, 18 and 24 months

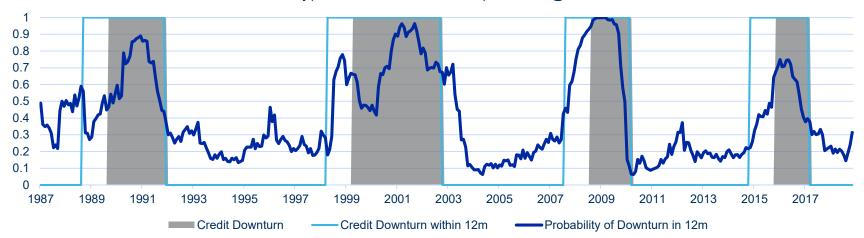


Credit Downturn Probabilities in 6 & 12 months

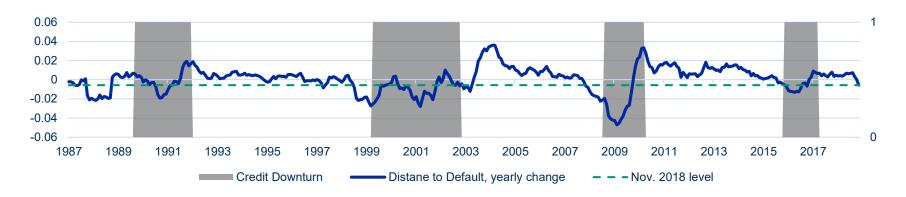
Probability (Downturn within 6 months) = 20.9% @Nov. 2018

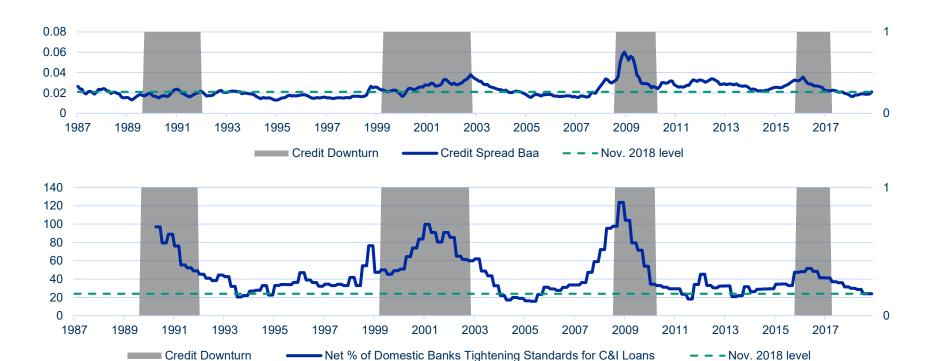


Probability(Downturn within 12 months) = 31.5% @Nov. 2018



Credit Downturn indicators—a Few Examples

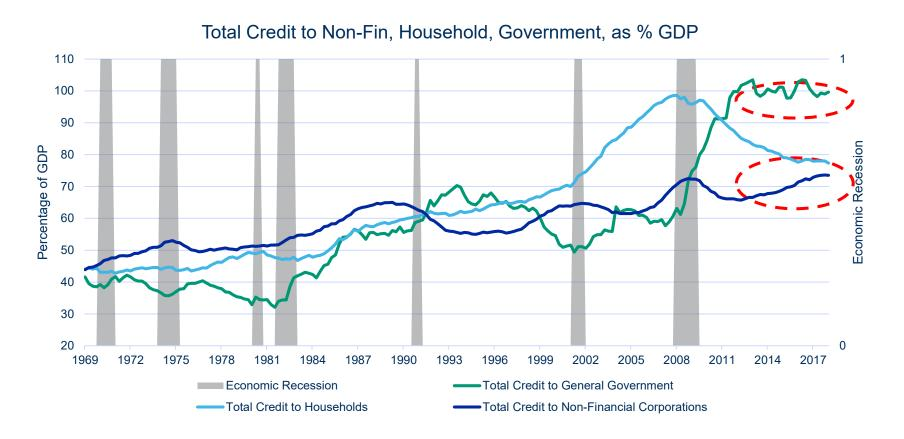




Credit Downturn

Rising Debt Levels

Total Credit to Non-Fin, Household, Government, as %GDP



Total Credit to Government and Non-Financial Corporations are at historical high.

Source: Fed

Widely Cited Vulnerabilities in Corporate Credit

» Significant rise in non-financial corporate credit

- At over 70% of GDP, credit to US U.S. non-financial business is higher than it was at the onset of the great financial crisis
- » Prolonged decline in overall borrower quality
 - Increasing the borrowers are of lower credit quality, for both the investment grade and non investment grade
 - Widely cited concerns about leveraged loans
- » Decrease in covenant protection
- » Record level of repayment and debt rollover ahead, especially in the next 2 to 3 years
- » Rising borrowing costs could do serious damage

Sources: Fed, OECD, IIF, OFR, BIS, IMF, Moody's Analytics

More Context Is Needed Here...

Questions to ponder

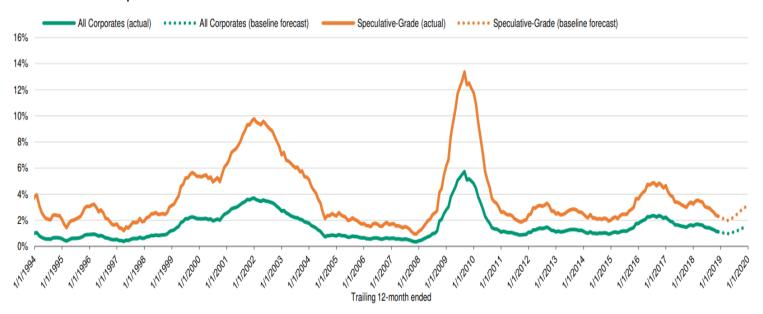
- » What do realized default rates and forward looking measure say about the level of credit risk now?
- » What drives the significant expansion of corporate credit?
- » Have the borrowers been putting debt into productive use?
- » Can the borrowers service and repay the debt, in both current and stressed economic conditions?

To put some perspectives around these questions, we examine the universe of publically traded firms in US

Speculative Grade Default Rates Are Still Low by Historical Standard

Exhibit 11

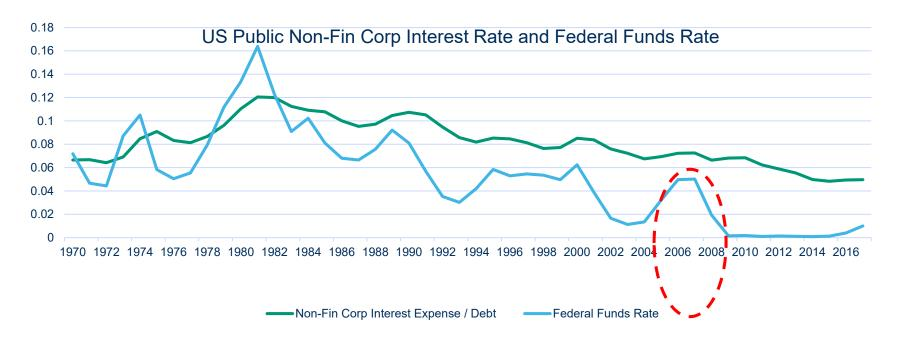
Default rates to trend up in the second half of 2019



Source: Moody's Investors Service

Persistently Low Interest Rate

Interest expense/Debt and Federal Funds Rate



- Fed Funds Rate is at 2.5%, close to that in 2004. With 8 hikes in 2005 and 4 hikes in 2006, the actual interest rate on corporate debts changed little.
- » For the current interest expense to reach 2008 level, Fed fund rate needs to increase by 200bps, by our calculation

Cross-deal Concentration Rises

Deals referencing the same borrowers/loans increases

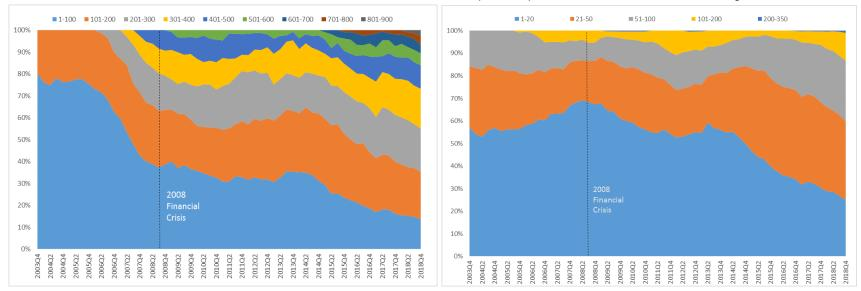
» The same borrows/loans are referenced by more deals leading to potentially higher systematic risk because a failing borrower could affect many more deals.

Borrower Group % CLO Collateral Balance

Groups correspond to the number of deals referencing the same borrower

Loan Group % CLO Collateral Balance

Groups correspond to the number of deals referencing he same loan



Each group represents the number of deals referencing the same borrower/loan. e.g. for the 1-100 group, each borrower is referenced by 1-100 deals. The proportion is computed based on collateral balance owed by the borrowers. Data Source: Moody's SAV

MOODY'S ANALYTICS 12

Additional Questions to Ponder

- » How will the post crisis financial system and market infrastructure respond and absorb a major shock?
- » How will central banks, regulators and governments respond to a major shock or crisis?

3

Managing Credit Risk At the Tail End of a Credit Cycle

The Implications of Previous Analyses

- We are probably at the tail end of the credit cycle, even with the current low level of credit risk
 - There are flashing signs
 - Timing a market downturn is extremely difficult
- » There is a number of significant vulnerabilities in corporate credit, especially in leveraged lending and CLOs
 - However, some perspectives are needed here
 - The key question is whether the borrowers can service and repay the debt in a stressed environment
- » Perhaps the most critical questions are how a major shock will propagate through the financial system and real economy, and how (well) it will get absorbed

MOODY'S ANALYTICS 15

Managing Risk At the Tail End of the Cycle

Discussions Points

- » How to socialize the concept of credit cycle and take a long term view
 - "As long as the music is playing...."
- » Dynamic, cycle-sensitive risk appetite framework
- » Dynamic and cycle-sensitive limiting setting
- » Stress testing and scenario analysis
 - CCAR type of framework may be inadequate
 - Measuring correlation and contagion is critical
- » How to build and leverage early warning system/indicators
- » Proper trade-off between risk and return, avoiding excess on both ends

MOODY'S ANALYTICS



Brett Manning Ph.D.
Director of Research
405 Howard Street, Suite 300
San Francisco, CA 94105, USA
Brett.Manning@moodys.com

© 2019 Moody's Corporation, Moody's Investors Service, Inc., Moody's Analytics, Inc. and/or their licensors and affiliates (collectively, "MOODY'S"). All rights reserved

CREDIT RATINGS ISSUED BY MOODY'S INVESTORS SERVICE, INC. AND ITS RATINGS AFFILIATES ("MIS") ARE MOODY'S CURRENT OPINIONS OF THE RELATIVE FUTURE CREDIT RISK OF ENTITIES, CREDIT COMMITMENTS, OR DEBT OR DEBT-LIKE SECURITIES, AND MOODY'S PUBLICATIONS MAY INCLUDE MOODY'S CURRENT OPINIONS OF THE RELATIVE FUTURE CREDIT RISK OF ENTITIES, CREDIT COMMITMENTS, OR DERT-LIKE SECURITIES, MOODY'S DEFINES CREDIT RISK AS THE RISK THAT AN ENTITY MAY NOT MEET ITS CONTRACTUAL FINANCIAL OBLIGATIONS AS THEY COME DUE AND ANY ESTIMATED FINANCIAL LOSS IN THE EVENT OF DEFAULT OR IMPAIRMENT. SEE MOODY'S RATING SYMBOLS AND DEFINITIONS PUBLICATION FOR INFORMATION ON THE TYPES OF CONTRACTUAL FINANCIAL OBLIGATIONS ADDRESSED BY MOODY'S RATINGS. CREDIT RATINGS DO NOT ADDRESS ANY OTHER RISK, INCLUDING BUT NOT LIMITED TO: LIQUIDITY RISK, MARKET VALUE RISK, OR PRICE VOLATILITY. CREDIT RATINGS AND MOODY'S OPINIONS INCLUDED IN MOODY'S PUBLICATIONS ARE NOT STATEMENTS OF CURRENT OR HISTORICAL FACT. MOODY'S PUBLICATIONS MAY ALSO INCLUDE QUANTITATIVE MODEL-BASED ESTIMATES OF CREDIT RISK AND RELATED OPINIONS OR COMMENTARY PUBLISHED BY MOODY'S ANALYTICS. INC. CREDIT RATINGS AND MOODY'S PUBLICATIONS DO NOT CONSTITUTE OR PROVIDE INVESTMENT OR FINANCIAL ADVICE AND CREDIT RATINGS AND MOODY'S PUBLICATIONS ARE NOT AND DO NOT PROVIDE RECOMMENDATIONS TO PURCHASE, SELL, OR HOLD PARTICULAR SECURITIES, NEITHER CREDIT RATINGS NOR MOODY'S PUBLICATIONS COMMENT ON THE SUITABILITY OF AN INVESTMENT FOR ANY PARTICULAR INVESTOR. MOODY'S ISSUES ITS CREDIT RATINGS AND PUBLISHES MOODY'S PUBLICATIONS WITH THE EXPECTATION AND UNDERSTANDING THAT EACH INVESTOR WILL. WITH DUE CARE, MAKE ITS OWN STUDY AND EVALUATION OF EACH SECURITY THAT IS UNDER CONSIDERATION FOR PURCHASE, HOLDING, OR SALE.

MOODY'S CREDIT RATINGS AND MOODY'S PUBLICATIONS ARE NOT INTENDED FOR USE BY RETAIL INVESTORS AND IT WOULD BE RECLESS AND INAPPROPRIATE FOR RETAIL INVESTORS TO USE MOODY'S CREDIT RATINGS OR MOODY'S PUBLICATIONS WHEN MAKING AN INVESTMENT DECISION. IF IN DOUBT YOU SHOULD CONTACT YOUR FINANCIAL OR OTHER PROFESSIONAL ADVISER.

ALL INFORMATION CONTAINED HEREIN IS PROTECTED BY LAW, INCLUDING BUT NOT LIMITED TO, COPYRIGHT LAW, AND NONE OF SUCH INFORMATION MAY BE COPIED OR OTHERWISE REPRODUCED, REPACKAGED, FURTHER TRANSMITTED, TRANSFERRED, DISSEMINATED, REDISTRIBUTED OR RESOLD, OR STORED FOR SUBSEQUENT USE FOR ANY SUCH PURPOSE, IN WHOLE OR IN PART, IN ANY FORM OR MANNER OR BY ANY MEANS WHATSOFVER BY ANY PERSON WITHOUT MOODY'S PRIOR WRITTEN CONSENT.

CREDIT RATINGS AND MOODY'S PUBLICATIONS ARE NOT INTENDED FOR USE BY ANY PERSON AS A BENCHMARK AS THAT TERM IS DEFINED FOR REGULATORY PURPOSES AND MUST NOT BE USED IN ANY WAY THAT COULD RESULT IN THEM BEING CONSIDERED A BENCHMARK

All information contained herein is obtained by MOODY'S from sources believed by it to be accurate and reliable. Because of the possibility of human or mechanical error as well as other factors, however, all information contained herein is provided "AS IS" without warranty of any kind. MOODY'S adopts all necessary measures so that the information it uses in assigning a credit rating is of sufficient quality and from sources MOODY'S considers to be reliable including, when appropriate, independent third-party sources. However, MOODY'S is not an auditor and cannot in every instance independently verify or validate information received in the rating process or in preparing the Moody's publications.

To the extent permitted by law, MOODY'S and its directors, officers, employees, agents, representatives, licensors and suppliers disclaim liability to any person or entity for any indirect, special, consequential, or incidental losses or damages whatsoever arising from or in connection with the information contained herein or the use of or inability to use any such information, even if MOODY'S or any of its directors, officers, employees, agents, representatives, licensors or suppliers is advised in advance of the possibility of such losses or damages, including but not limited to: (a) any loss of present or prospective profits or (b) any loss or damage arising where the relevant financial instrument is not the subject of a particular credit rating assigned by MOODY'S.

To the extent permitted by law, MOODY'S and its directors, officers, employees, agents, representatives, licensors and suppliers disclaim liability for any direct or compensatory losses or damages caused to any person or entity, including but not limited to by any negligence (but excluding fraud, willful misconduct or any other type of liability that, for the avoidance of doubt, by law cannot be excluded) on the part of, or any contingency within or beyond the control of, MOODY'S or any of its directors, officers, employees, agents, representatives, licensors or suppliers, arising from or in connection with the information contained herein or the use of or inability to use any such information.

NO WARRANTY, EXPRESS OR IMPLIED, AS TO THE ACCURACY, TIMELINESS, COMPLETENESS, MERCHANTABILITY OR FITNESS FOR ANY PARTICULAR PURPOSE OF ANY CREDIT RATING OR OTHER OPINION OR INFORMATION IS GIVEN OR MADE BY MOODY'S IN ANY FORM OR MANNER WHATSOFVER.

Moody's Investors Service, Inc., a wholly-owned credit rating agency subsidiary of Moody's Corporation ("MCO"), hereby discloses that most issuers of debt securities (including corporate and municipal bonds, debentures, notes and commercial paper) and preferred stock rated by Moody's Investors Service, Inc. have, prior to assignment of any rating, agreed to pay to Moody's Investors Service, Inc. for ratings opinions and services rendered by it fees ranging from \$1,000 to approximately \$2,700,000. MCO and MIS also maintain policies and procedures to address the independence of MIS's ratings and rating processes. Information regarding certain affiliations that may exist between directors of MCO and rated entities, and between entities who hold ratings from MIS and have also publicly reported to the SEC an ownership interest in MCO of more than 5%, is posted annually at www.moodys.com under the heading "Investor Relations — Corporate Governance — Director and Shareholder Affiliation Policy.

Additional terms for Australia only: Any publication into Australia of this document is pursuant to the Australian Financial Services License of MOODY'S affiliate, Moody's Investors Service Pty Lintled ABN 61 003 399 657AFSL 338569 (as applicable). This document is intended to be provided only to "wholesale clients" within the meaning of section 761G of the Corporations Act 2001. By continuing to access this document from within Australia, you represent to MOODY'S that you are, or are accessing the document as a representative of, a "wholesale client" and that neither you nor the entity you represent will directly or indirectly disseminate this document or its contents to "retail clients" within the meaning of section 761G of the Corporations Act 2001. MOODY'S credit rating is an opinion as to the creditworthiness of a debt obligation of the issuer, not on the equity securities of the issuer or any form of security that is available to retail investors.

Additional terms for Japan only: Moody's Japan K.K. ("MJKK") is a wholly-owned credit rating agency subsidiary of Moody's Group Japan G.K., which is wholly-owned by Moody's Overseas Holdings Inc., a wholly-owned subsidiary of MCO. Moody's SF Japan K.K. ("MSFJ") is a wholly-owned credit rating agency subsidiary of MJKK. MSFJ is not a Nationally Recognized Statistical Rating Organization ("NRSRO"). Therefore, credit ratings assigned by MSFJ are Non-NRSRO Credit Ratings. Non-NRSRO Credit Ratings are assigned by an entity that is not a NRSRO and, consequently, the rated obligation will not qualify for certain types of treatment under U.S. laws. MJKK and MSFJ are credit rating agencies registered with the Japan Financial Services Agency and their registration numbers are FSA Commissioner (Ratings) No. 2 and 3 respectively.

MJKK or MSFJ (as applicable) hereby disclose that most issuers of debt securities (including corporate and municipal bonds, debentures, notes and commercial paper) and preferred stock rated by MJKK or MSFJ (as applicable) have, prior to a satignment of any rating, agreed to pay to MJKK or MSFJ (as applicable) for ratings opinions and services rendered by it fees ranqing from JPY125.000 to approximately JPY250.000,000.

MJKK and MSFJ also maintain policies and procedures to address Japanese regulatory requirements.