

48 - Using Gestalt Psychology to Display Quantitative Information with a Neural Networks

Chaser

SOA Antitrust Disclaimer
SOA Presentation Disclaimer

# 2019 Valuation Actuary Symposium

#### **DOROTHY L. ANDREWS**

Session 48, Using Gestalt Psychology to Display Quantitative Information with a Neural Networks Chaser

August 27, 2019





# SOCIETY OF ACTUARIES Antitrust Compliance Guidelines

Active participation in the Society of Actuaries is an important aspect of membership. While the positive contributions of professional societies and associations are well-recognized and encouraged, association activities are vulnerable to close antitrust scrutiny. By their very nature, associations bring together industry competitors and other market participants.

The United States antitrust laws aim to protect consumers by preserving the free economy and prohibiting anti-competitive business practices; they promote competition. There are both state and federal antitrust laws, although state antitrust laws closely follow federal law. The Sherman Act, is the primary U.S. antitrust law pertaining to association activities. The Sherman Act prohibits every contract, combination or conspiracy that places an unreasonable restraint on trade. There are, however, some activities that are illegal under all circumstances, such as price fixing, market allocation and collusive bidding.

There is no safe harbor under the antitrust law for professional association activities. Therefore, association meeting participants should refrain from discussing any activity that could potentially be construed as having an anti-competitive effect. Discussions relating to product or service pricing, market allocations, membership restrictions, product standardization or other conditions on trade could arguably be perceived as a restraint on trade and may expose the SOA and its members to antitrust enforcement procedures.

While participating in all SOA in person meetings, webinars, teleconferences or side discussions, you should avoid discussing competitively sensitive information with competitors and follow these guidelines:

- Do not discuss prices for services or products or anything else that might affect prices
- **Do not** discuss what you or other entities plan to do in a particular geographic or product markets or with particular customers.
- **Do not** speak on behalf of the SOA or any of its committees unless specifically authorized to do so.
- **Do** leave a meeting where any anticompetitive pricing or market allocation discussion occurs.
- **Do** alert SOA staff and/or legal counsel to any concerning discussions
- **Do** consult with legal counsel before raising any matter or making a statement that may involve competitively sensitive information.

Adherence to these guidelines involves not only avoidance of antitrust violations, but avoidance of behavior which might be so construed. These guidelines only provide an overview of prohibited activities. SOA legal counsel reviews meeting agenda and materials as deemed appropriate and any discussion that departs from the formal agenda should be scrutinized carefully. Antitrust compliance is everyone's responsibility; however, please seek legal counsel if you have any questions or concerns.

#### Presentation Disclaimer

Presentations are intended for educational purposes only and do not replace independent professional judgment. Statements of fact and opinions expressed are those of the participants individually and, unless expressly stated to the contrary, are not the opinion or position of the Society of Actuaries, its cosponsors or its committees. The Society of Actuaries does not endorse or approve, and assumes no responsibility for, the content, accuracy or completeness of the information presented. Attendees should note that the sessions are audio-recorded and may be published in various media, including print, audio and video formats without further notice.


### Using Gestalt Psychology to Display Quantitative Information with a Neural Networks Chaser



Dorothy L. Andrews, ASA, MAAA, CSPA, FCA

Principal & Chief Behavioral Data Scientist Actuarial & Analytics Consortium LLC Ph.D. Candidate – Media - Psychology

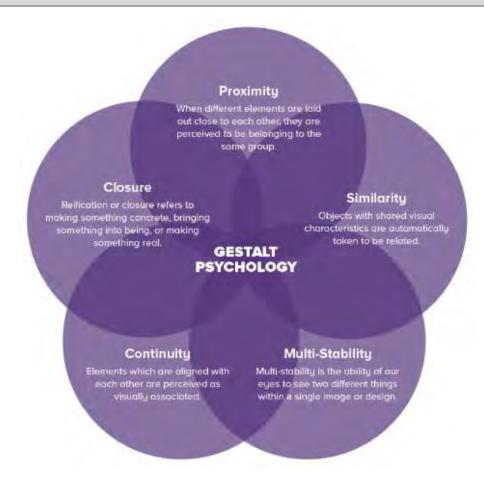
dandrews@TheActuarialConsortium.com www.TheActuarialConsortium.com



### Agenda



- Define Gestalt Psychology
- Pioneers in the Field of Gestalt
- Discuss Applications of Principles
- Examine Best & Worst Visualizations
- Cognitive Map of the Brain
- Summary of Best Practices







### Whole $\neq \sum Parts$

#### Why?


- 1. We don't perceive the world in pieces.
- 2. The mind perceives objects as part of a greater whole.
- 3. Objects are perceived as part of more complex systems



### Wilhelm Wundt



- The Father of Psychology
- Developed world's 1st experimental psychology lab
- Applied scientific methods to study the human mind and behavior
- Psychology was initially defined as a mixture of philosophy and biology making it a separate science
- Gestalt psychology was a response to structuralism, a school of thought that broke down mental processes into components. The Whole = ∑ Parts!



Source: https://www.verywellmind.com/who-is-the-father-ofpsychology-2795249

### Max Wertheimer



- One Three Founders of Gestalt Psychology
- Influenced subfields of
  - Sensation
  - Perception
  - Experimental Psychology
- Gestalt psychology takes a holistic approach to study perception which led to the school of perceptual organization. This school explains how smaller objects group to form larger ones.
- The Whole > ∑ Parts!

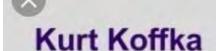


Source: https://www.verywellmind.com/max-wertheimerbiography-1880-1943-2795528

### Kurt Koffka



- One Three Founders of Gestalt Psychology
- Promoted theory in Europe & introduced to the U.S.
- He systemized the theory into a coherent body of theories end extended its ideas to Developmental Psychology
- He theorized that infants first perceive and respond holistically and only later are able to preceive individual sensations that comprise the whole
- Opposed by German academia for his Gestalt ideas



- Born March 18, 1886
- Died Nov 22, 1941
- Born in Berlin, Germany
- Psychologist
- Another of the founders of Gestalt psychology
- Learning theorist



Source: https://psychology.jrank.org/pages/361/Kurt-Koffka.htm

## Wolfgang Kohler



- One Three Founders of Gestalt Psychology
- Behavior must be studied in all its complexity rather than separated into discrete components.
- Unlike Wertheimer and Koffka, Kohler concentrated on animal research and applied Gestalt theories to animal learning and perception
- Known for the Gestalt *Law of Transposition*, where test subjects transpose their original experience to a new set of circumstances. This law is based on his experiments with chickens trained to eat grains from different colored sheets of paper.

#### Wolfgang Kohler: Key Ideas



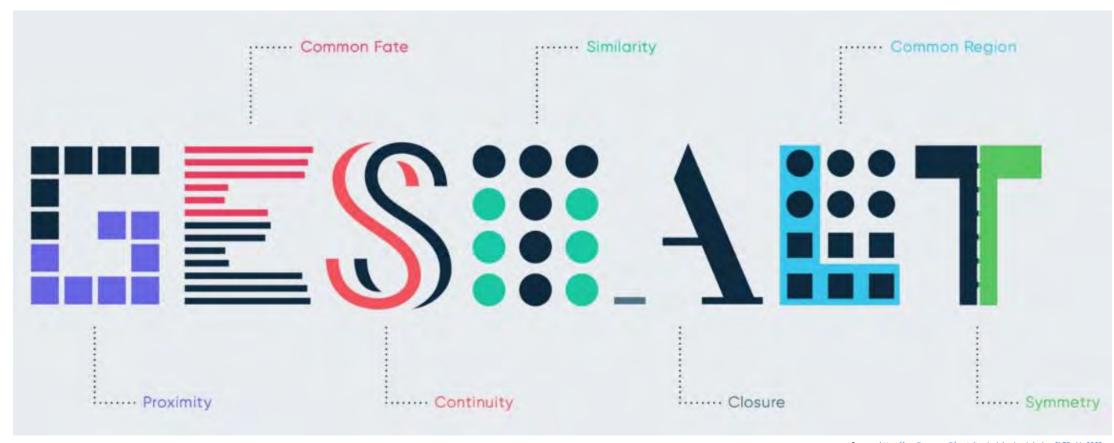
- ♦Problem Solving is essential to learning
- \*Learner must be able to make meaningful connections
- \*Learner is active
- Learner responds to meanings to create their own intellectual connection
- \*Learning happens inside one's brain, its invisible

http://www.brynmawr.edu/Acads/Psych/rwozniak/312.html

Source: <a href="https://psychology.jrank.org/pages/364/Wolfgang-K-hler.html">https://psychology.jrank.org/pages/364/Wolfgang-K-hler.html</a>







Source: https://medium.muz.li/gestalt-principles-in-ui-design-6b75a41e9965



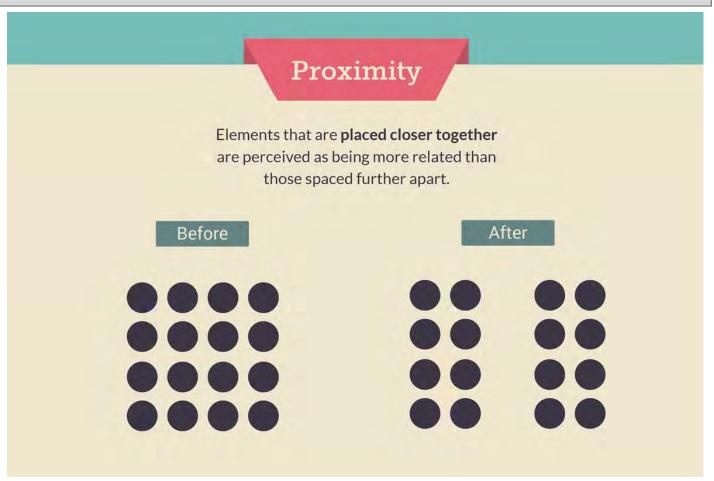
### Gestalt Principle of Proximity



#### What Is the Law of Proximity?

The law of proximity describes how the human eye perceives connections between visual elements. Elements that are close to each other are perceived to be related when compared with elements that are separate from each other.

The law of proximity allows us to use whitespace, for example, to build perceived relationships between different elements.



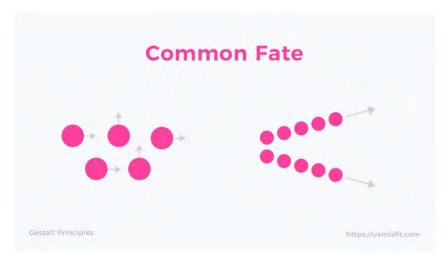


### Principle of Common Fate



#### What Is the Law of Common Fate?

This principle is fundamental in motion design. Every meaningful animation uses common fate to guide users' eye in the right way. This helps to connect content with triggered action.





The bubbles move right and upward. We perceive this as an improvement in Life Expectancy with increase in GDP. The elements that move in the same direction are perceived to have the same fate.



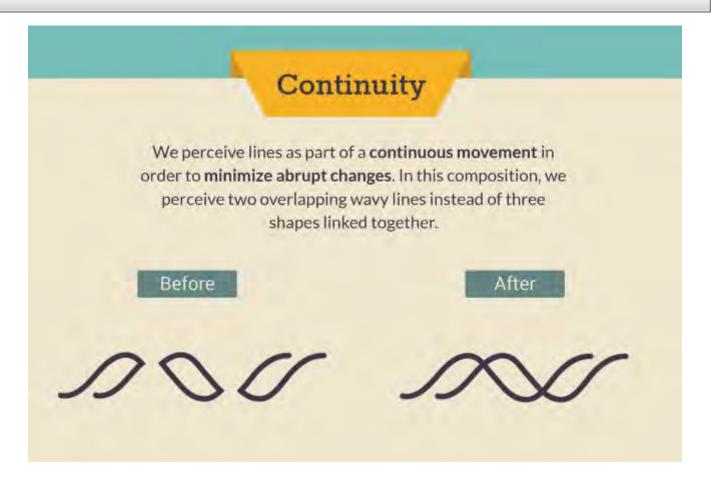
# Principle of Continuity



#### What Is the Law of Continuity?

Explains how our brain experiences visual line of elements that are grouped together. There is a tendency to perceive a line continuing its established direction.

The edge of any shape continues into the space and meets up with other shapes or the edges of other plane. We are more apt to follow the direction of an established pattern rather than deviate from it.





### Principle of Similarity



#### What Is the Law of Similarity?

The human eye tends to build a relationship between similar elements within a design. Similarity can be achieved using basic elements such as shapes, colors, and size.

The brain seems to craft a link between elements of a similar nature. Then, we perceive them in a relationship with each other, separating them from other elements in a design. Human eyes are good at filling in "gaps" or connecting "dots". It happens naturally.






# Principle of Closure



#### What Is the Law of Closure?

Gestalt psychologists believe that the brain tends to perceive forms and figures in their complete appearance despite the absence of one or more of their parts, either hidden or totally absent.

We can infer the brain's tendency to ignore the gaps and see the figure as a circle. **Previous experience** with the figure or form facilitates our natural tendency to perceive an incomplete or partially hidden object as the same object that's stored in our memory.






### Principle of Common Region



#### What Is the Law of Common Region?

Elements tend to be perceived into groups if they are sharing an area with a clearly defined boundary.

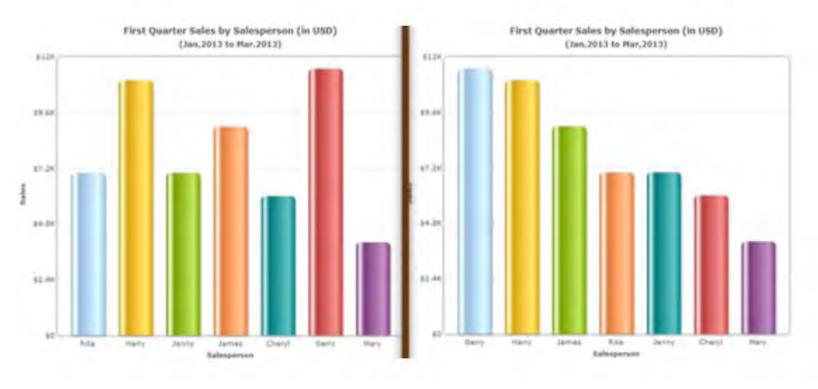
First proposed by Gestalt psychologists to account for the observation that humans naturally perceive objects as organized patterns and objects, a principle known as **Prägnanz**. Gestalt psychologists argued that these principles exist because the mind has an innate disposition to perceive patterns in the stimulus based on certain rules.



## Gestalt Law of Prägnanz



The human brain loves simplicity and it tends to process simple patterns
— patterns that are regular, even, and orderly — faster than patterns that are more complex



Source: https://www.webfx.com/blog/web-design/data-visualization-gestalt-laws/



# Principle of Symmetry

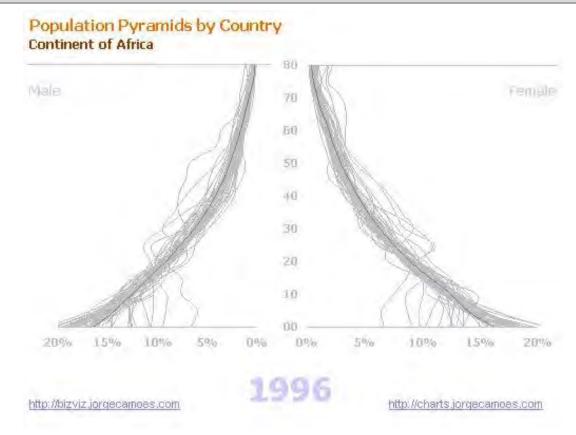


#### What Is the Law of Symmetry?

Grouping law that states that elements that are symmetrical to each other tend to be perceived as a unified group.

Objects that are symmetrical with each other will be more likely to be grouped together than objects not symmetrical with each other. This is a lawful statement of the role of symmetry in determining figure-ground perception.

As a result, designs with symmetry are easy on the eyes and help create more balanced compositions.



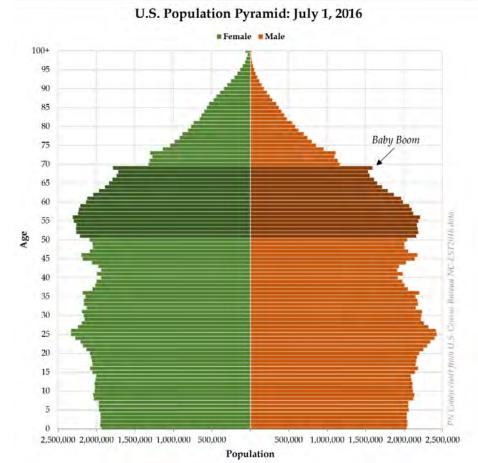
Source: https://excelcharts.com/data-visualization-excel-users/gestalt-laws/



# Principle of Symmetry



Only one population can be observed in this graph.



### Figure – Ground Perception



What do you see?

Silhouettes or Rubin Vases?



## M.C. Escher & Figure/Ground



Our perception of figure vs. ground is not completely determined by scene characteristics.

It also depends on the viewer's focus of attention.



M. C. Escher exploited figure/ground ambiguity in his art.


Source: https://www.verywellmind.com/what-is-figure-ground-perception-2795195





#### **Metamorphose II**

Figure/Ground + Tessellations



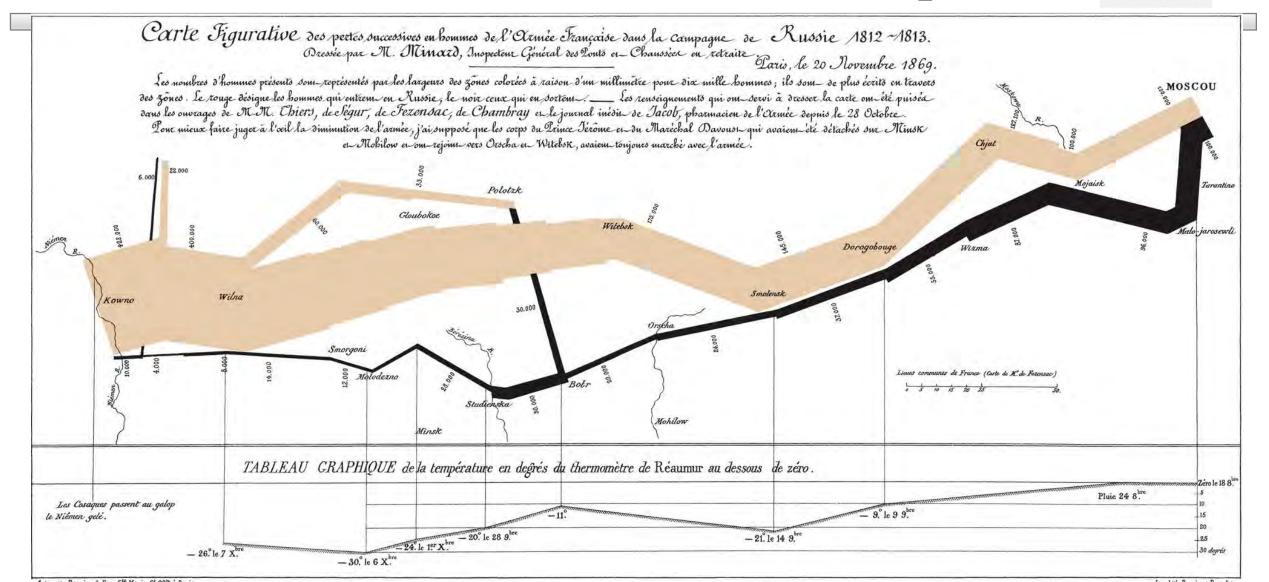
# Gestalt Psychology




#### Applications to Visualizations

### Greatest Visualization: Minard's Map

ACTUARIAL & ANALYTICS CONSORTIUM







Napoleon led at least 450,000 Grande Armée soldiers into battle, crossing the Niemen River, surviving the journey back with fewer than 25,000 soldiers, defeated, with no victory, except for the people of France with his eventual exile to Elba.


The journey of the line ends where it began at the Niemen River but diminished in health and brilliance of color.

A Little History




### Edward Tufte on Minard's Map

"Charles-Joseph Minard's statistical map of Napoleon's 1812 invasion and then retreat from Russia was the greatest information graphic ever made."








#### Tufte's Six Fundamental Principles of Analytical Design:

1. Comparisons — Death counts annotate the journey of the Grande Armée.


2. Casualty, Mechanism, Structure, Explanation – *Indicated by harsh temperatures implied to contribute to the death tolls.* 





#### Tufte's Six Fundamental Principles of Analytical Design:

3. Multivariate Analysis – Several attributes critical to understanding the brutality of the war are identified: Army Size, Longitude, Latitude, Direction of Movement, Temperature, Dates.




### Why the G.O.A.T?

#### Tufte's Six Fundamental Principles of Analytical Design:

- 4. Integration of Evidence Attributes are weaved together with a connective narrative.
- 5. Documentation Parties responsible for the work product are identified for interrogation of the credibility of the work.






### Tufte's Six Fundamental Principles of Analytical Design:

6. Content – Inclusion of information which alone sufficiently increases knowledge and enables decision making, without design devices or gimmicks.





# A Possible 7<sup>th</sup> Fundamental Principles of Analytical Design:

7. Perspective – A common technique of artists is to continually stand back from a work to check the perspective and make sure it is developing as desired.

Note: Terrain did not add to the information content of graphic.

# Psychological Flow



Positive psychologist, Mihaly Csikszentmihalyi defines psychological flow as "a state of complete and total immersion in an activity and all sense of space and time is lost."

#### Flow Activities:

- 1. Sports Runner's High, Being in the Zone
- 2. Esthetic Rapture Rappers Freestyling
- 3. Musicians Classical, Jazz, Rock & Roll, etc.
- 4. Meditation Out of Body Experience
- 5. Video Games Fortnight, Candy Crush

Finding

The Psychology of Engagement with Everyday Life



MIHALY CSIKSZENTMIHALYI
Author of Flow and Creativity

Behavioral Considerations in InsurTech Designs

### APA Definition of Addiction

Addiction is a complex condition, a brain disease that is manifested by compulsive substance use despite harmful consequence.

**DRUG ADDICTION PREVENTABLE** Drug education and prevention efforts aimed at children and adolescents can be effective in reducing drug misuse. Learn more at apapsy.ch/addiction. RISK FACTORS PROTECTIVE FACTORS Aggressive behavior Good self-control in childhood Poor social skills Positive relationships Availability of drugs School anti-drug at school policies Lack of parental Parental monitoring supervision and support Drug Academic experimentation competence Community poverty Neighborhood pride

Behavioral Considerations in InsurTech Designs





#### Symptoms of substance use disorder are grouped into four categories:

- 1. Impaired control: a craving or strong urge to use the substance; desire or failed attempts to cut down or control substance use
- 2. Social problems: substance use causes failure to complete major tasks at work, school or home; social, work or leisure activities are given up or cut back because of substance use





#### Symptoms of substance use disorder are grouped into four categories:

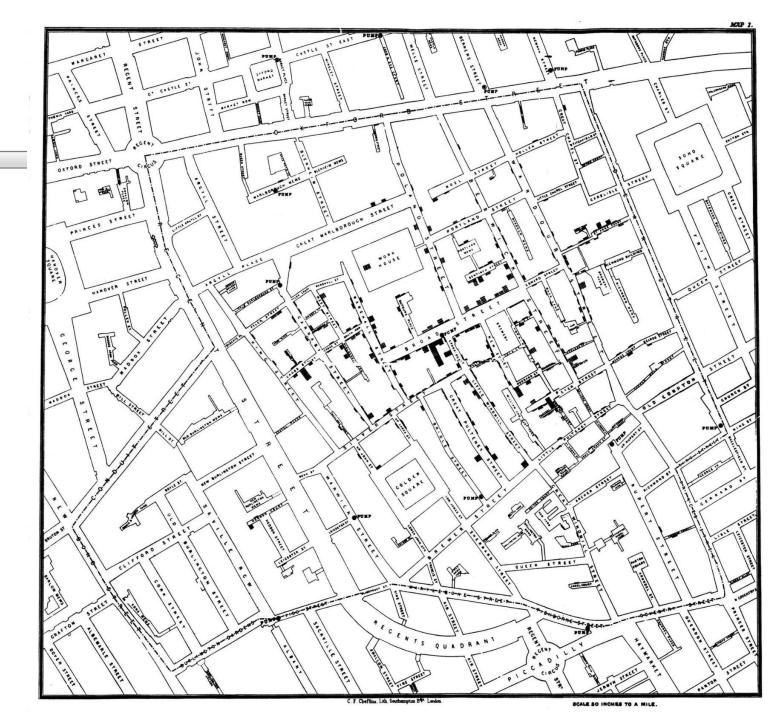
- 3. Risky use: substance is used in risky settings; continued use despite known problems
- **4. Drug effects**: tolerance (need for larger amounts to get the same effect); withdrawal symptoms (different for each substance)

# Gestalt Psychology



# Other Great Visualizations According to Tableau

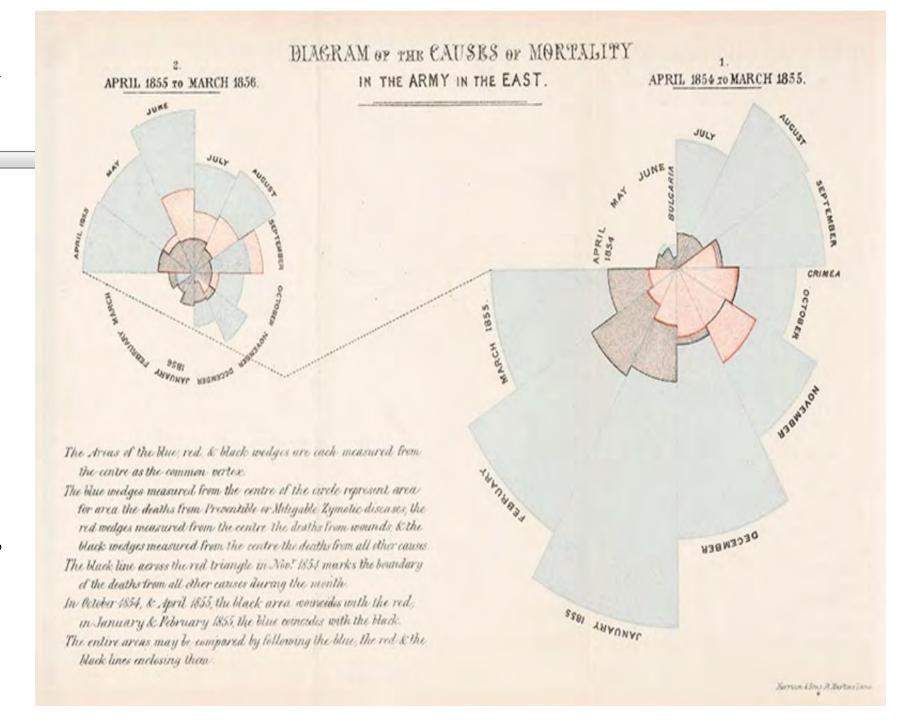
1854 Broad Street Cholera Outbreak Map



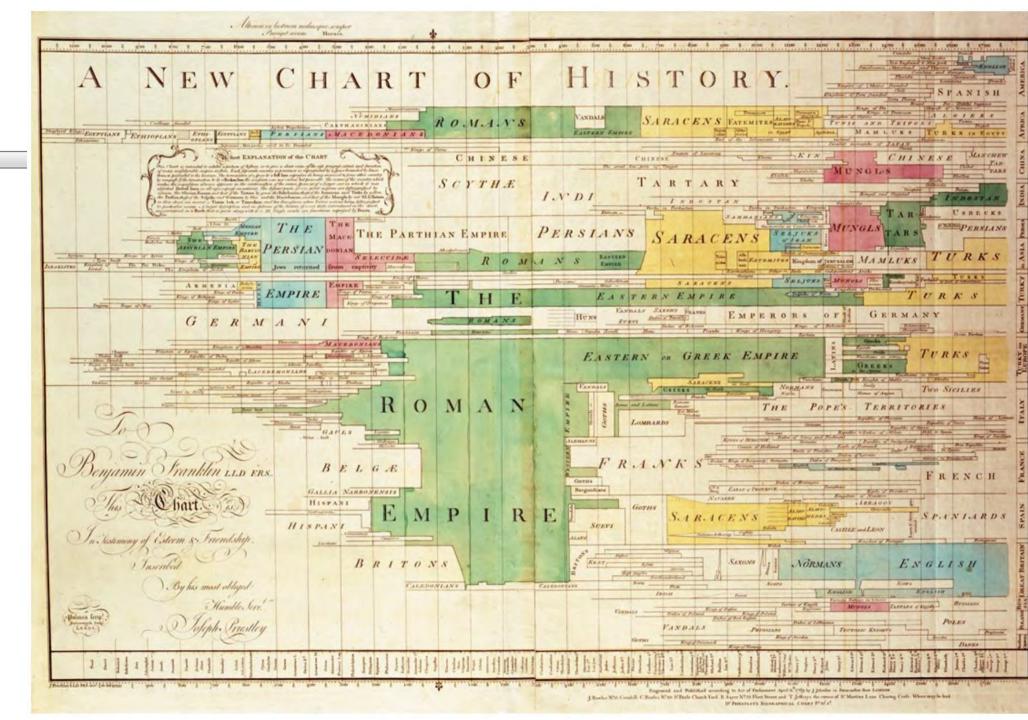
# Causes Of Death In The Crimean War

It shows that far more soldiers died from preventable epidemic diseases (blue) than from wounds inflicted on the battlefield (red) or other causes (black).

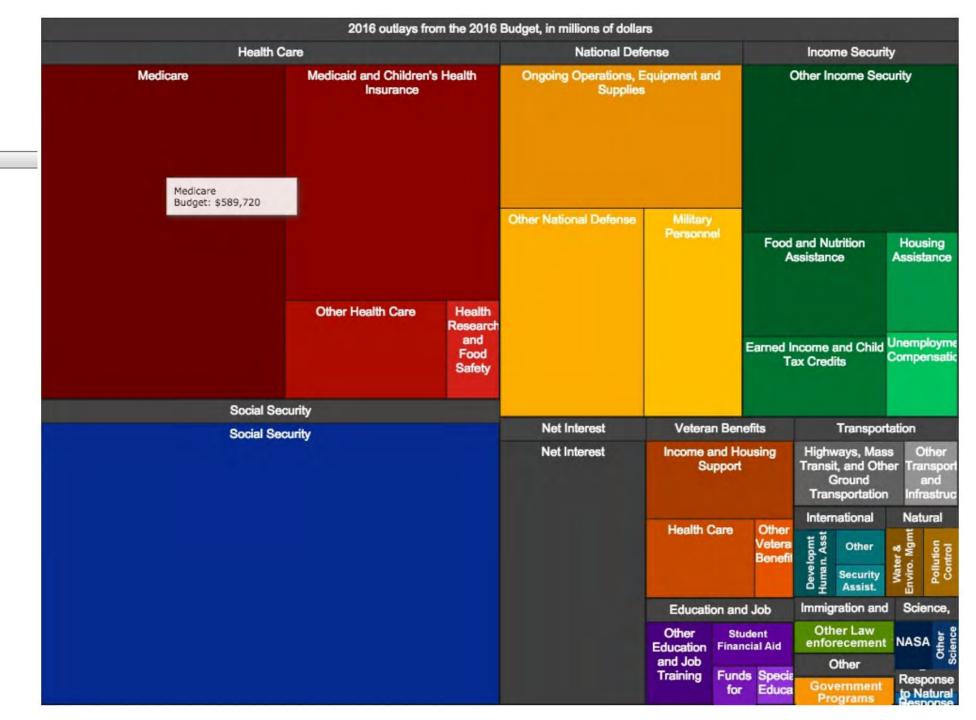
Major Causes of Death; Typhus, Typhoid, Cholera, and Dysentery



# New Chart of History



#### Interactive Government Budget



#### LANGUAGES IN THE WORLD

2.678 living languages in the world placed in their birthplace

#### After Babylon



#### The SELFIEXPLORATORY is part of SELFIECITY **9** Help % Share × Reset filters POSE **FEATURES** MOOD DEMOGRAPHICS EYES CALM LEFT RIGHT CLOSED OPEN BANGKOK TURN MOUTH ANGRY OPEN LOOKING CLOSED YOUNG AGE OLD GLASSES HAPPY Selfiecity GENDER TILT //es/ NO đ Q LEFT RIGHT DOWN 3200 of 3200 selfles. Crop Crop & rotate Normal

### Principle of Proportional Ink




"The representation of numbers, as physically measured on the surface of the graphic itself, should be directly proportional to the numerical quantities represented."

— Edward Tufte




**Edward Tufte** 

American statistician



Edward Tufte, The Cognitive Style of PowerPoint



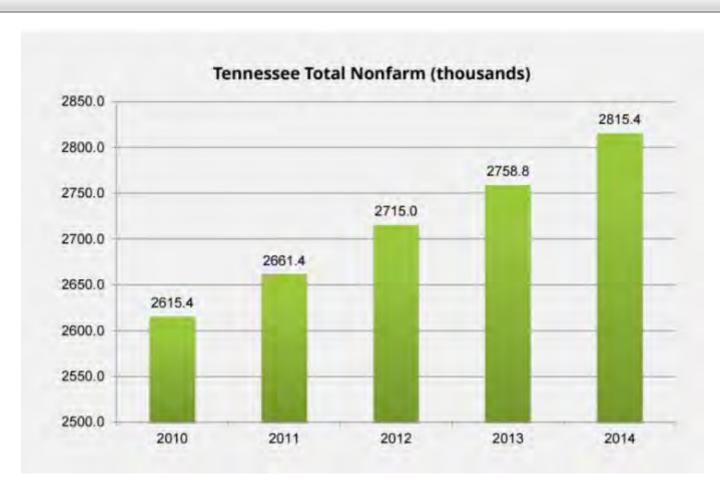
Edward Tufte, The Cognitive Style of PowerPoint





The principle of proportional ink is violated by bar charts with axes that fail to reach zero.

In this chart the value for 2014 is approximately 1.08 times the value for 2010, but because the vertical axis has been truncated, the bar for 2014 uses approximately 2.7 times as much ink as the bar for 2010. This is not proportional ink!

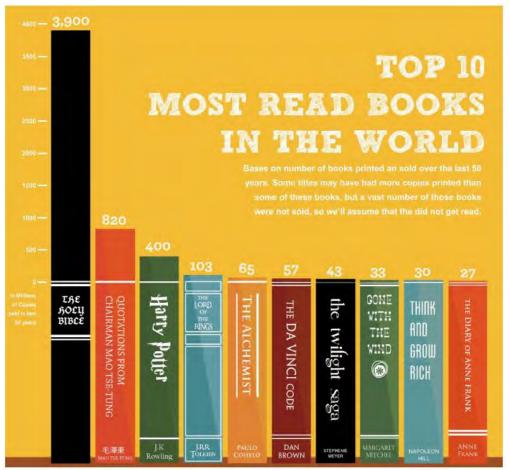






The visual problem with this graph is that the portion of each bar used to display the title of each book is situated entirely below zero!

As a result, the bars for The Diary of Anne Frank and for The Da Vinci Code differ in height by only a fraction of a percent, despite the fact that the latter has sold more than twice as many copies as the former.

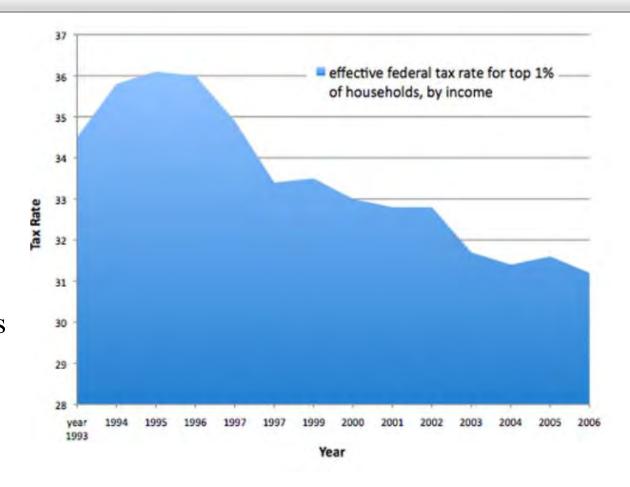






Line graphs need not include zero on the dependent variable axis. Why not? The answer is that line charts don't use shaded volumes to indicate quantities; rather, they use positions that indicate quantities.

The principle of proportional ink therefore does not apply, because the amount of ink is not used to indicate the magnitude of a variable.







The power of the bubble chart is that by using color and size as well as vertical and horizontal position, one can simultaneously encode four different attributes for each item in the dataset.

Unfortunately, psychophysical studies reveal that most people underestimate the difference in area of two disks.

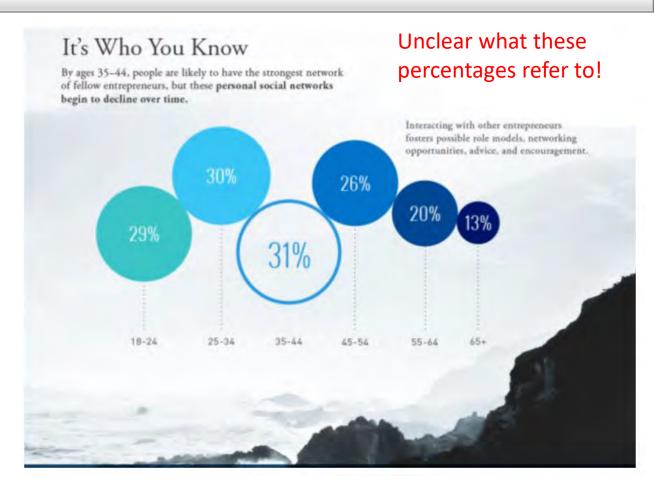


### Principle of Proportional Ink



Some bubble charts that go far beyond what any psychophysical study would justify, making the radius of the disk proportional to the value that disk represents.

In this bubble chart, the disk representing people aged 45-54 years olds has a value of 26%, whereas the disk representing those aged 65+ has a value of one-half of that, 13%. According to the principle of proportional ink, the 65+ disk should have one half the area of the 45-54 disk.

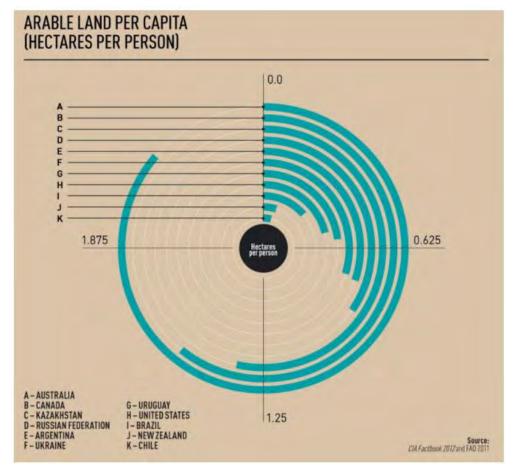






This is a striking illustration of how a graph can exaggerate differences by violating the principle of proportional ink.

The problem with this type of visualization is that the geometry of the circle assigns a disproportionate amount of ink to bars further on the outside.

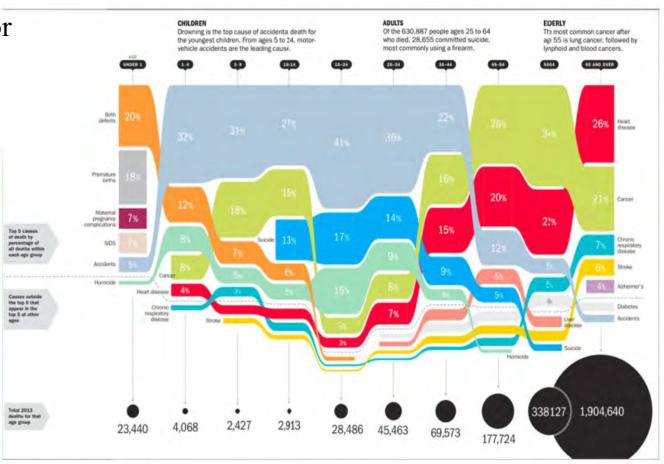






The problem is the massive blue-gray region for ages 1-4 in comparison to the tiny sliver for ages 65-and-older, implies accidents pose a far more grave risk to toddlers than to the elderly. Not so!

The chance of dying due to accident is much higher for the elderly than for toddlers, but this source of mortality is swamped by the even more exaggerated chance of dying due to heart disease, cancer, and other maladies that only very rarely affect children.



## Principle of Proportional Ink



- Should not be used to represent data with only one independent variable.
- The end-caps extend the effective visual length of each bar.
- The angle at which the graph is arrayed can make it difficult to assess the lengths of the bars.
- When the bars are stacked atop or in front of one another, as in the image above, the sides of some bars are fully visible and the sides of others are partially obscured.

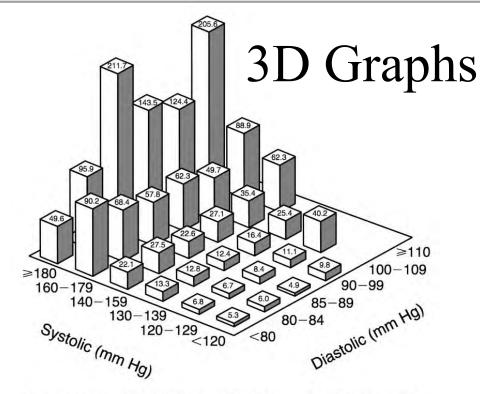
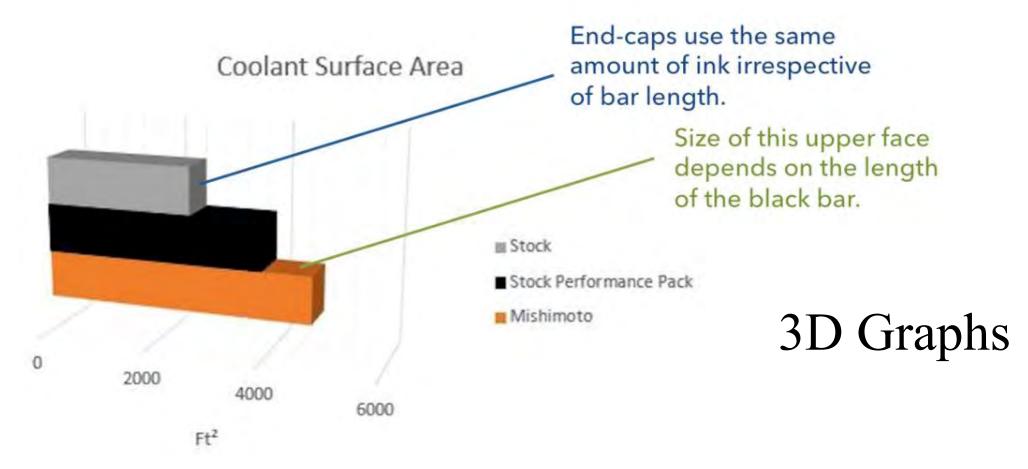


Figure 2. Age-Adjusted Rate of End-Stage Renal Disease Due to Any Cause per 100,000 Person-Years, According to Systolic and Diastolic Blood Pressure in 332,544 Men Screened for MRFIT.





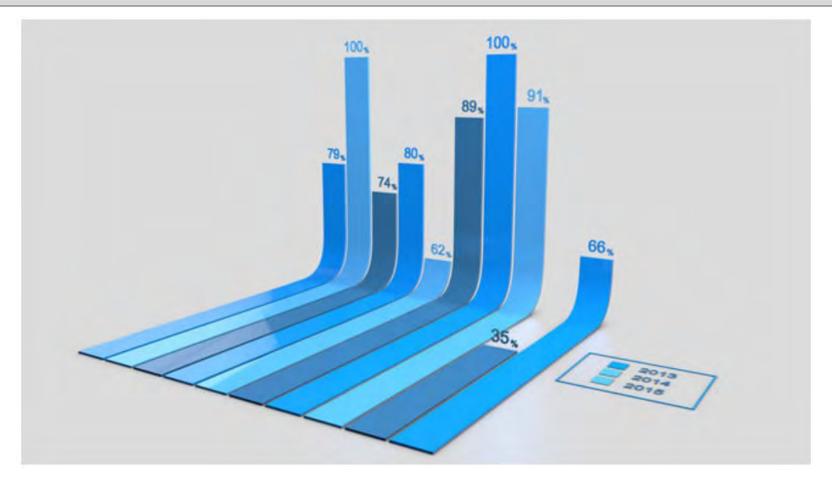


Gestalt Psychology & Displaying Quantitative Information





### 3D Graphs

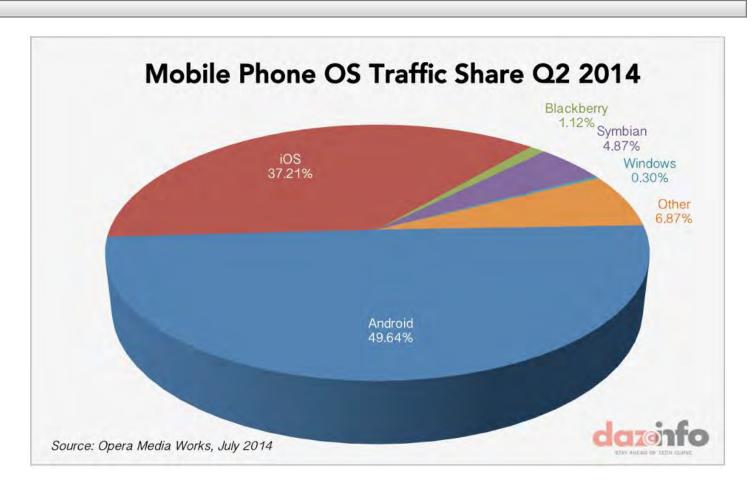






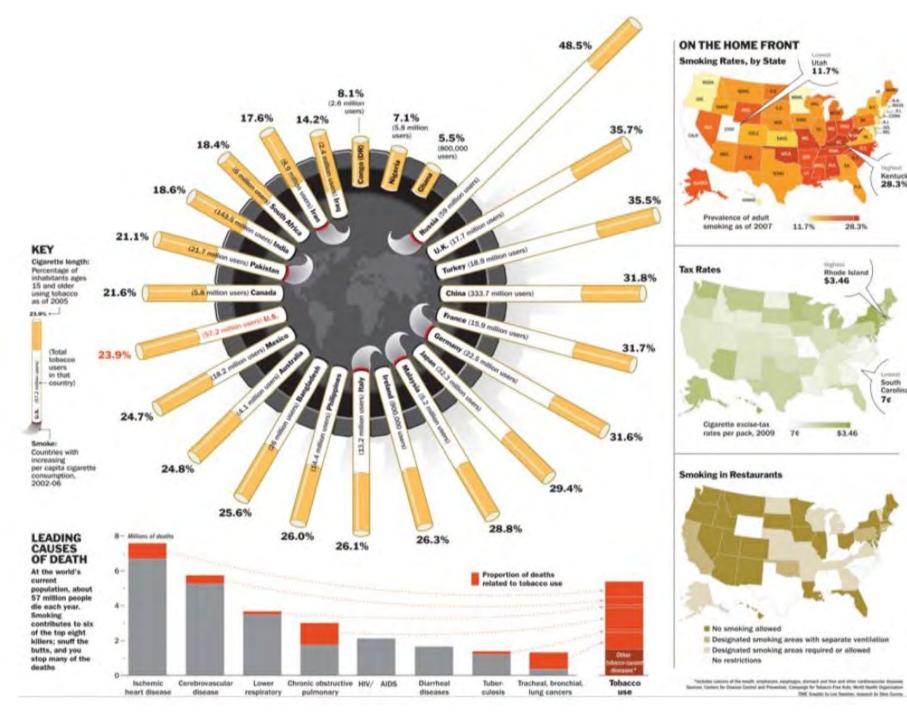
#### 3D Pie Charts

- The front edge can be seen but not the back edge.
- The perspective makes the front wedge look bigger than the other wedges.



# My Favorite Worst Design Ever!!!

One of them.

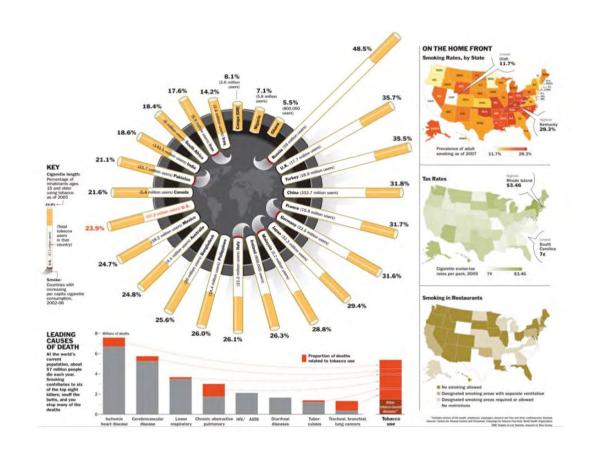


Kentucky 28.3%

## Why the W.O.A.T?



- Difficult to track mathematically
- Spiraling od cigarettes is misleading of geographical impact of smoking
- Cigarette butts appear to violate principle of proportional ink wrt smokers. There is no scale to compare.
- There is no differentiation in the size and coloring of the flames to represent increasing per capita smoking rates.

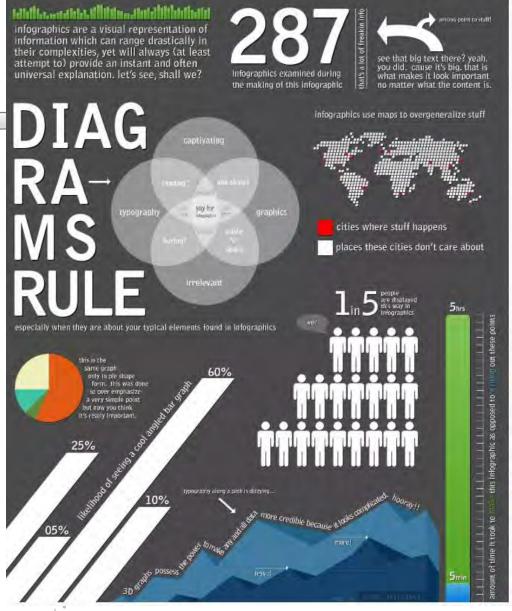


### Infographics

A misleading visualization can render good data totally irrelevant.
- Jevin West

#### **Best Practices**

- 1. Use Reputable & Current Data Sources
- 2. Properly Cite Your Sources
- 3. Proofread Extensively
- 4. Use Color Sparingly
- 5. Don't Overcrowd the Graphic
- 6. Use Arrows & Lines to Direct Viewers
- 7. Be Creative Think New & Unconventional
- 8. Use Narrative Storytelling to Boost Interest

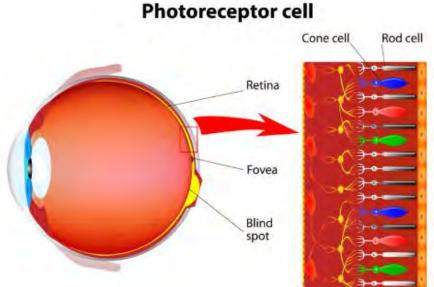




#### Two Types of Light Receptor Cells:

- 1. Rods detect light levels but not colors,
- 2. Cones detect color. There are three types:
  - 1. Sensitive to Red Light
  - 2. Sensitive to Green Light
  - 3. Sensitive to Blue Light

This suggests our color vision is similar to video cameras and computer displays, which detect or project a wide variety of colors through combinations of red, green, and blue pixels.

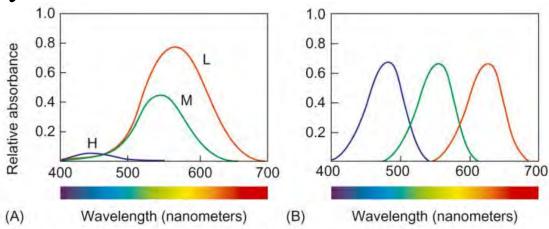






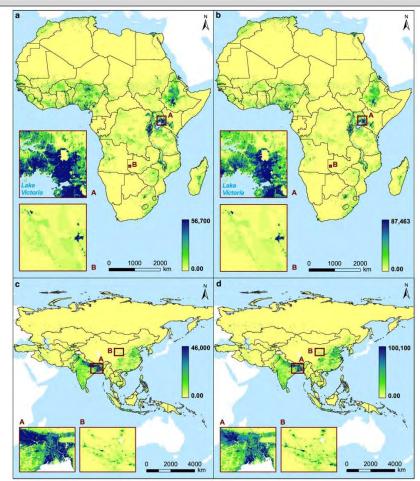
#### The Truth About Rods & Cones

- Those of us who live in industrialized societies hardly use our rods at all.
- 2. Rods function only at low levels of light.
- Rods are for getting around in poorly lighted environments.
- 4. Most of the time, our vision is based entirely on which come in three frequencies:
  - 1. Low Frequency (Red)
  - 2. Medium Frequency (Green)
  - 3. High Frequency (Blue)



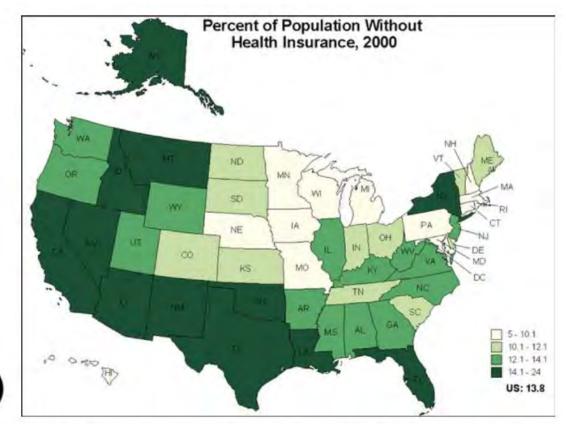


- 1. Distinguish colors by saturation and brightness, as well as hue. Avoid subtle color differences. Make sure contrast between colors is high.
- 2. Use distinctive colors. Our visual system combines the signals from retinal cone cells to produce three color-opponent channels: red-green, yellow-blue, and black-white (luminance).
- 3. Avoid color pairs that color-blind people cannot distinguish. Such pairs include dark red/black, dark red/dark green, blue/purple, light green/white.





- Use the same color family
- Make sure color shades are distinct enough so the eye can easily see the differences.
- Make sure to add a color legend.





MinneapolisFed.org: Graph uses color differences visible to all sighted people, on any display.



- 4. Use color redundantly with other cues. Don't rely on color alone. If you use color to mark something, mark it another way as well. Apple's iPhoto uses both color and a symbol to distinguish "smart" photo albums from regular albums.
- Birthday Party 2005
  GG-Park-7-23-05

5. Separate strong opponent colors. Placing opponent colors right next to or on top of each other causes a disturbing shimmering sensation, and so should be avoided.\







- Poor information design can disrupt reading & burden working memory, decreasing speed and comprehension.
- Difficult scripts and typefaces can disrupt reading and comprehension.
- Text on noisy background: Visual noise in and around text can disrupt recognition of features, characters, and words and therefore drop reading out of automatic feature-based mode into a more conscious and context-based mode

Hero Amps is the direct result of two Colorado Springs quitar players in search of the perfect tones. The tones needed by today's musicians. Given our technical backgrounds, this product is the result of three years of research and development in pursuit of the ultimate guitar amplifier. Our goal is to build solid, great sounding amplifiers. Amps built using quality parts and construction with the features player want and need. Legands are made with a Hero!

## Centering Too Much Text



- Our eyes are trained to go back to the same horizontal position and down one line.
- Centering drops us out of automatic mode and slows us down greatly.
- Use sparingly in formal presentation. Informal use can be fun!



Would you like to avoid sellers agents who are pushing, selling, and trying to make sales quotas?

Do you want your agent to be on your side and not the sellers side?

Do you expect your agent to be responsible and professional....?

If you don't like to have your time wasted. Dan and Lida want to work for you....

If you understand that everything we say and do, is to save you time, money, and keep you out of trouble....

and if you understand that some agents income and allegiances are in direct competition with your best interests....

and if you understand that we take risks, give you 24/7 access, and put aside other paying business for you...

and if you understand that we have a vested interest in helping you learn to make all the right choices...

- then, call us now, because Dan and Lida want to work for you!!

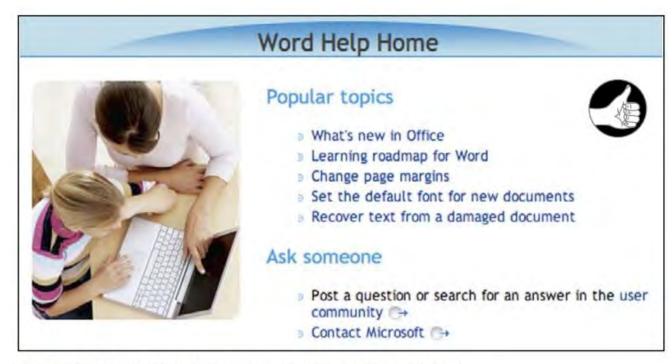
FargoHomes.com centers text, thwarting automatic eye movement patterns.







- Use restricted, highly consistent vocabularies sometimes referred to in the industry as *plain language* or *simplified language*.
- Format text to create a visual hierarchy to facilitate easy scanning: use headings, bulleted lists, tables, and visually emphasized words.
- Ideally, minimize the need for reading, but structure it well.



Microsoft Word's Help home page is easy to scan and read.

#### Just Too Much Text!

We have all been guilty of this at one time or another.

Just remember even smart people like simplicity!





#### SCORE 0 -- OMG Please End My Suffering



I often tell people that they should not treat their slides as their speaker notes. Most people think that might be an exaggeration. However, I RECENTLY watched a webinar where the presenter literally had all of their speaker notes on the slides.

EVERY SINGLE WORD they said was on the screen. In short paragraphs like this. We all had to read their whole presentation, word for word, chunks at a time!

There was also a lot of other things going on with their slides, like a template that took up a lot of space and visuals used in a less-than-effective way. I ended up minimizing the webinar and just listening because I couldn't stand it any longer.

Ineffective slide example / echorivera.com

#### SCORE 0 -- OMG Please End My Suffering



#### Why Talk About Animal Welfare?

- Families without pets are more likely to have negative health outcomes including depression and anxiety
- Families without pets tend to have poorer outcomes over time
- Pets play a significant role in the long-term healthy outcomes of their owners
- Better health outcomes are reported by families with nice, calm, and friendly pets
- Anyone can be a good parent of their pets, even when they don't make a lot of money
- Interventions to improve how people parent their pets should focus on positive reinforcement, and consistent training
- Financial assistance and short wait times for veterinary care are related to better health outcomes
- Some vaccinations are required by law which are important for public health, but other vaccinations are not
- Some pet owners refuse to give the needed vaccinations and routine check ups.

#### **SCORE 1 -- Death By Powerpoint**



#### Chinchillas are adorable animals

- Chinchillas are not well known in the United States, but they are really small, adorable, and friendly.
  - ▶ Did a survey with Coloradans
  - Worked with community agencies to find respondents and form a community advisory board - it was fun!
  - There was an episode of "Wildlife SOS," a show about a wildlife rescue agency in the UK and the host was upset someone had a chinchilla a pet

Ineffective slide example / echorivera.com

#### SCORE 3 -- Okay, Not bad!





#### How to get a SCORE 4 -- STELLAR SLIDES



Now I will take this last example and show you my transformation to move it from "OK, not bad!" to "STELLAR SLIDES."



### The Triune Brain Model (1950s)



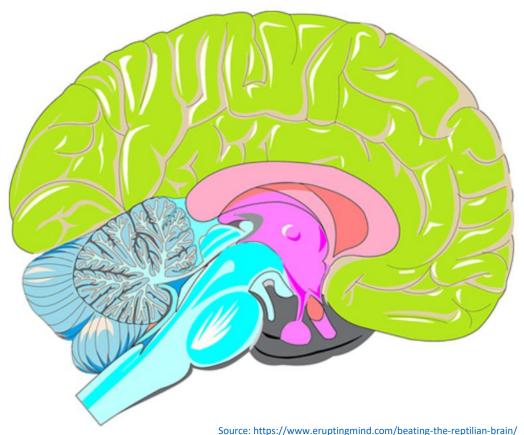


Dr. Paul D. MacLean came up with the idea of the triune brain as a way to explain the evolution of the human brain.

The R (Reptilian) Complex

**The Limbic System** 

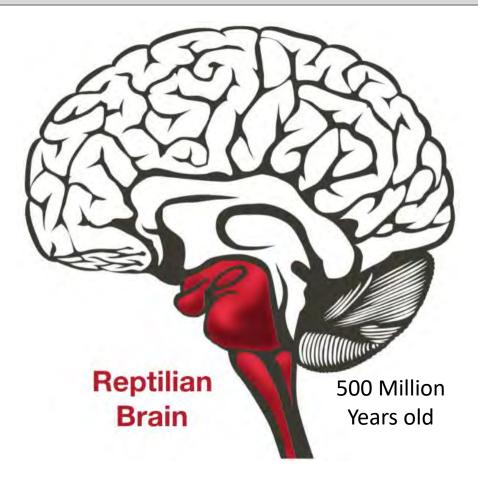
The Neocortex



## The Reptilian Brain



- The 1<sup>st</sup> and oldest part of the brain.
- Drives needs fundamental needs for: survival, mating, feeding, self-maintenance.
- Controls your autonomic bodily functions.
- Animalistic & primitive like that of reptiles.
- Part of your unconscious mind System 1.



## The Limbic System



- The Emotional Brain.
- Feelings driven by stimuli & creates chemical messages the connect information to memory.
- The stronger the emotional response, the stronger the memory.
- Responsible for motivating pleasure-seeking and pain-avoidance behavior. Learning from mistakes.

regulation of sleep **HYPOTHALAMUS** temperature, hunger AMYGDALA memory, decision-making 150 Million Years Old





- Fear can cause the amygdala to send out urgent signals to every part of the brain, causing you to become more alert and ready to respond to any potential danger
- Automatic responses experiences during Fight or Flight take over
- There can be an issue with acting emotionally versus rationally and this can put us in peril too.



During times of fear your thinking brain can literally shut down and cause you to react in an entirely automatic and unconscious way.

#### The Neocortex



- The Thinking Brain.
- Controls higher level processes such as logic, reasoning, creativity, language and integration of sensory information.
- Can be overpowered by emotional brain. The amygdala exerts a lot of influence. If it is damaged, unpredictable behavior can result.
- Part of your conscious mind System 2.

PARIETAL/LOBE OCCIPITAL F.

OCCIPITAL F.

TEMPORAL OBE

TEMPORAL OBE

2 to 3 Million Years Old






### Designing with the Mind in Mind

Simple Guide to Understanding User Interface Design Rules

Jeff Johnson




#### The Godfather of Data Visualization





Edward Tufte

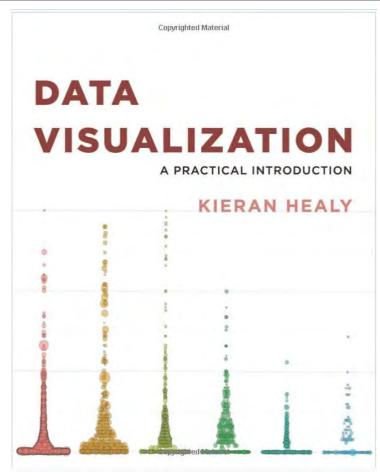
American statistician



#### Reference



- This book is a hands-on introduction to the principles and practice of looking at and presenting data using R and ggplot.
- It do not assume any prior knowledge of R.









Dorothy L. Andrews, ASA, MAAA, CSPA, FCA Principal & Chief Behavioral Data Scientist Ph.D. Candidate – Media Psychology

Actuarial & Analytics Consortium LLC dandrews@TheActuarialConsortium.com www.TheActuarialConsortium.com