## **Equity-Based Insurance Guarantees Conference**

Nov. 11-12, 2019

Chicago, IL

## Hedging Challenges in Current Market Environment

Philippe Combescot

SOA Antitrust Compliance Guidelines
SOA Presentation Disclaimer

Sponsored by







# Hedging challenges in current market environment

EBIG Conference (Chicago) 11 November 2019, Session 1A, 1045 – 1215 hours

Philippe COMBESCOT,
Managing Director, Insurance Solutions
Equity Derivatives, Global Markets

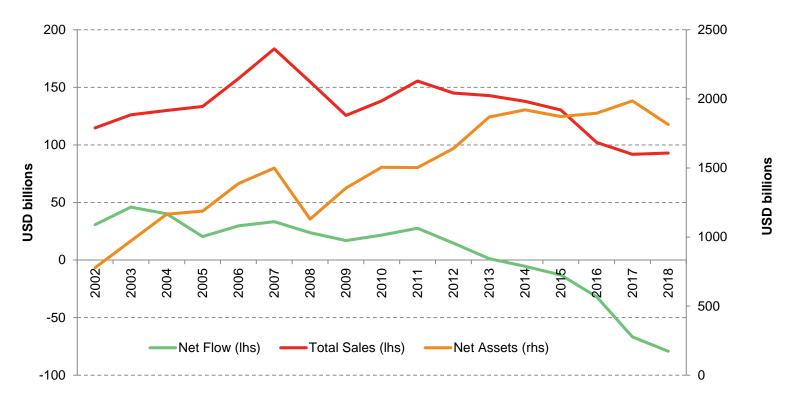
Equity Derivatives, Global Markets Corporate & Institutional Banking



## **Variable Annuity Sales**

Variable annuity sales and net flows have steadily decreased since 2011. But total asset value has been growing.

#### Variable Annuity sales, net flows and assets per year



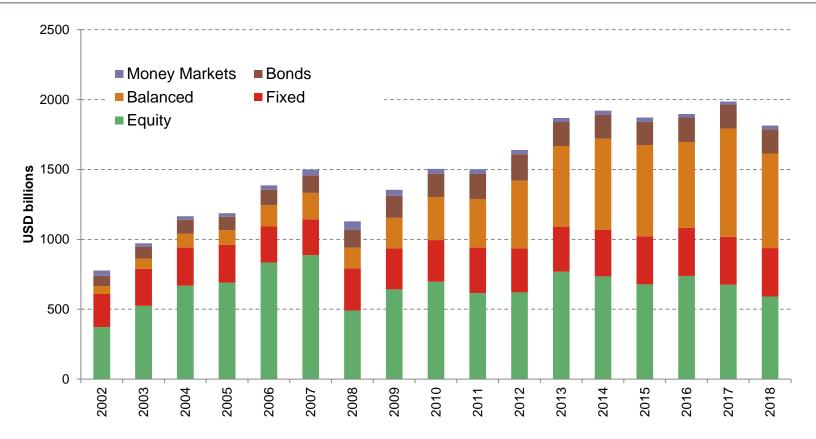
Source: BNP Paribas, Morningstar



## **Variable Annuity Assets**

Equity fund allocation has remained relatively stable and balanced fund allocation has increased significantly.

#### Variable annuity assets per type



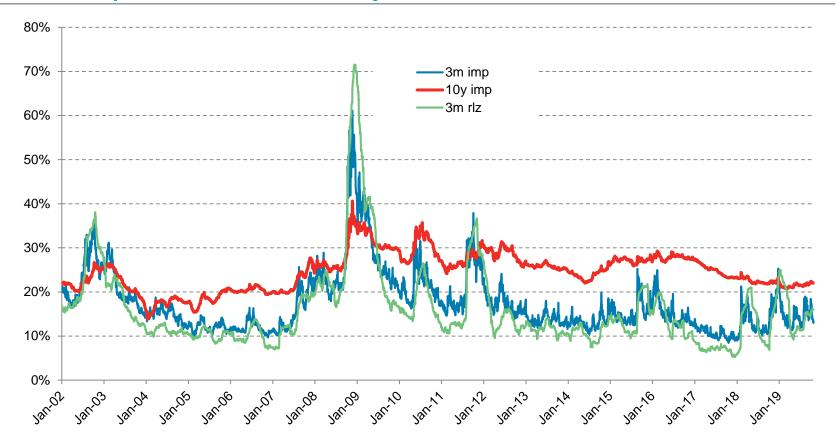
Source: BNP Paribas, Morningstar



## S&P 500 implied volatility term structure

Current S&P500 long term implied volatility remains elevated relative to short term even though buying flows are now a small fraction of the pre crisis flows.

#### S&P 500 implied and realized volatility





## **COMPARING HEDGING STRATEGIES**

#### Hedging strategy gearing to equal 3m ATM put historical carry cost

		GEARING							
	Annualized Carry	3m ATM Put	3m 95% Put	1y ATM Put	1y 90% Put	Short Term VIX Future	Medium Term VIX Future	1m ATM Put	1m 95% Put
Since May 2014	7.0%	100%	160%	150%	230%	14%	33%	100%	220%
Since Dec 2016	8.2%	100%	250%	175%	350%	8%	15%	85%	450%

#### Hedging Strategy Historical Performance During Recent Market Corrections (Using "May 2014" Gearing)

		HISTORICAL PERFORMANCE								
Start	End	SPX	3m ATM Put	3m 95% Put	1y ATM Put	1y 90% Put	Short Term VIX Future	Medium Term VIX Future	1m ATM Put	1m 95% Put
29-Apr-10	1-Jul-10	-15%	8%	7%	9%	8%	8%	14%	9%	5%
22-Jul-11	3-Oct-11	-18%	14%	14%	17%	17%	25%	19%	12%	11%
17-Aug-15	29-Sep-15	-10%	8%	6%	10%	6%	10%	10%	7%	3%
29-Dec-15	11-Feb-16	-12%	9%	8%	13%	9%	8%	9%	8%	4%

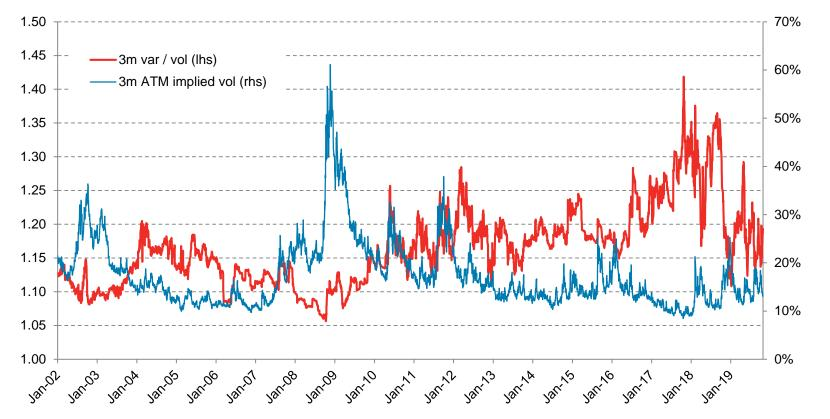
Source: BNP Paribas, Bloomberg



## S&P500 convexity

Current S&P 500 convexity remains elevated compared to pre crisis levels. But it has decreased significantly since December 2018.

#### **S&P 500 3 months ATM implied volatility and variance**

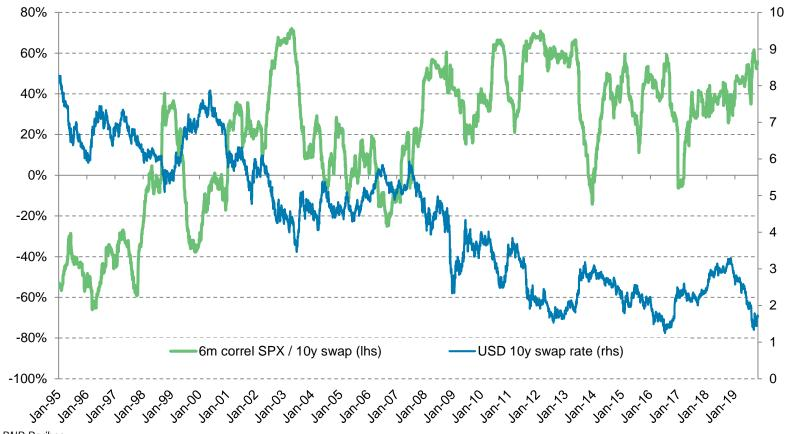




## **Equity vs Interest Rates correlation**

Realized and implied correlation between equities and long term rates remains positive. S&P500 puts with a notional gearing increasing as rates go down are well suited for VA liability.

#### S&P 500 3 months ATM implied volatility and variance

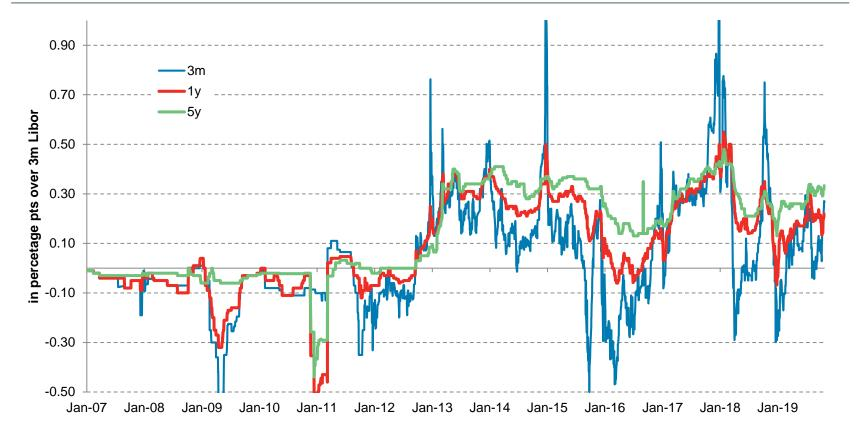




## **S&P500 Total Return Swap Spread**

S&P 500 total return swap spreads are volatile especially around year end. Banks balance sheet costs remains constraint.

#### S&P 500 total return swap spreads





#### **Structured Variable Annuities**

- Introduced in 2010 by AXA, Structured VAs (also called "Hybrid VA", "Buffered Annuities" or "Index Linked VA") have been designed to fill the gap between FIA and VA.
- Sold by a few insurance carriers until recently (AXA, Brighthouse, Allianz), Structured VAs are getting broader traction because of:
  - Demand from future retirees for higher potential returns
  - Interest from carriers to diversify their offering with less capital-intensive structures than traditional VA
- A Structured VA offers more upside potential to policyholders than a traditional FIA by allowing some downside risk through a buffer or a floor.
- Structured Variable Annuities are one of the fastest growing segment of the U.S. annuity market, although only at \$9bln in annual sales in 2018.

#### Structured VA SALES in 2018

<u>ILV</u>	A Sales	in USD Bln
1	AXAUS	\$3.93
2	Bright house Financial	\$3.24
3	Allianz Life	\$2.12
4	Lincoln National Life	\$0.93
5	CUNA Mutual Life	\$0.82
6	Great-West	\$0.14
7	Great American	\$0.03
8	Protective Life Companies	\$0.004

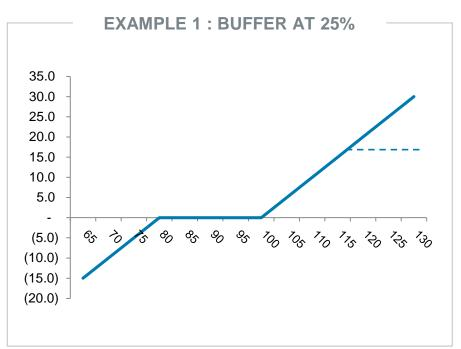
Source – Wink Sales and Market Report – Q4 2018 – Excludes recent launches

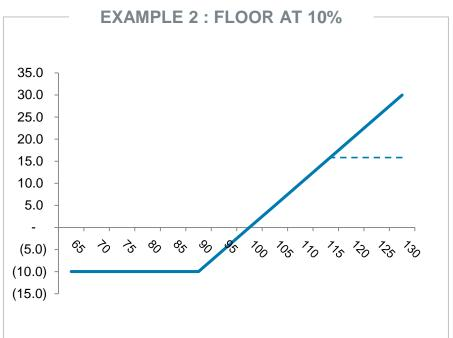
## Structured VA Crediting methodology

Structured VA crediting methodology usually falls into 2 main types depending on the downside risk

- Upside gain usually up to a cap and downside loss in excess of a **Buffer** rate
- Upside gain usually up to a cap and downside loss up to a Floor rate

Downside exposure allows Insurance Carriers to offer higher upside participation than regular indexed annuities.





Source: BNP Paribas, for illustration purposes only

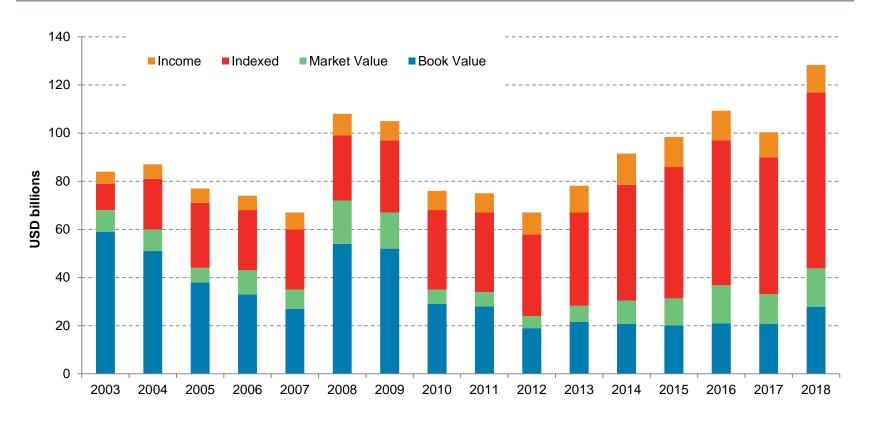
Source: BNP Paribas . for illustration purposes only



## **Fixed Annuity Sales**

Fixed annuity sales have increased steadily since 2011 mainly driven by indexed annuities. Hybrid indices represent now close to 50% of crediting indices.

#### Fixed annuity sales per type



Source: BNP Paribas, Morningstar

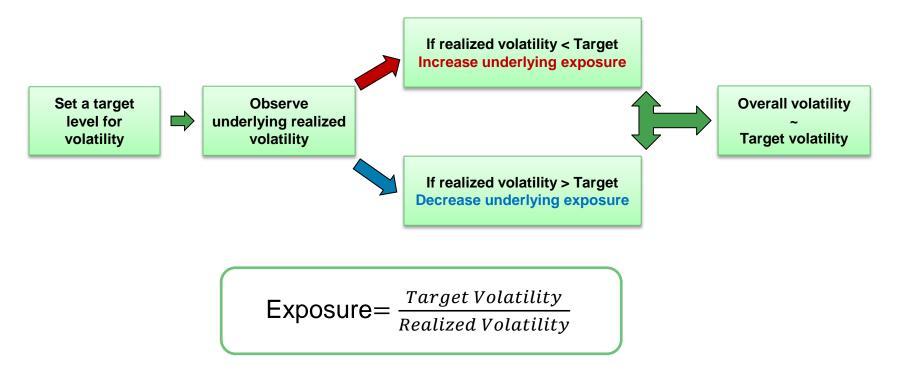


## Volatility target overlay: methodology

To create a viable product for a fixed index annuity, hybrid indices usually included a volatility target overlay.

A volatility target overlay adjust the exposure to the underlying assets with the aim of achieving a target volatility

 The volatility control deleverages the underlying risky asset exposure when realized volatility is rising and leverages when volatility is falling. Exposure not allocated to the underlying assets is usually allocated to a synthetic overnight cash



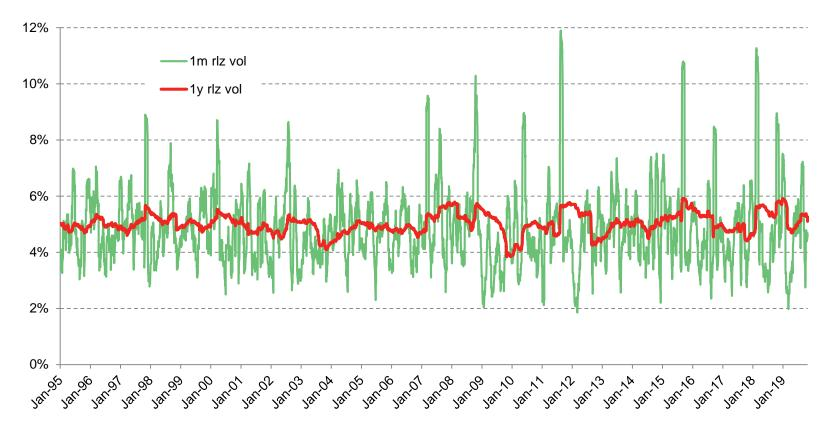
Source: BNP Paribas, for illustration purposes.



## **Hedging volatility target indices**

Even though long term realized volatility tracks the target volatility, short term volatility can oscillate widely. Hedging P&L will be driven by the gamma profile when the gap occurs.

#### Realized volatility of S&P 500 daily vol control 5%





## Important Information

This material is for informational purposes only and is not intended to be a complete and full description of the discussion involved. Additional information is available upon request. Neither the information nor any opinion contained in this material constitutes a recommendation, solicitation or offer by BNP Paribas or its affiliates to buy or sell any security, futures contract, options contract, derivative instrument, financial instrument, or service, nor shall it be deemed to provide investment, tax, legal, accounting or other advice. All opinions, information, and estimates in this material constitute BNP Paribas' or its affiliate's judgment as of the date of this material. This material is only intended to generate discussions regarding particular instruments and investments and is subject to change, or may be discontinued, without notice. This material should neither be regarded as comprehensive nor sufficient for making decisions, nor should it be used in place of professional advice. Information contained herein is derived from sources generally believed to be reliable, but no warranty is made that such information is accurate, complete or fair and should not be relied on as such.

The risk of loss associated with futures and options trading, and trading in any other products discussed in this material, can be substantial. Investors considering options trading may wish to review the Options Disclosure Document: Characteristics and Risks of Standardized Options at (http://www.optionsclearing.com/publications/risks/riskchap1.jsp). The information on this website is not part of or incorporated by reference in this document. The risk of loss in trading options and other derivatives can be substantial. Options involve risks and are not suitable for all investors. This brief statement does not disclose all the risks and other significant aspects in connection with transactions of the type described in this document

Neither BNP Paribas, persons connected with it, affiliates of BNP Paribas, nor any of their respective directors, partners, officers, employees or representatives accepts any liability whatsoever for any direct or consequential loss arising from any use of these materials or their content.

The information in this material is not intended for distribution to, or use by, any person or entity in any jurisdiction where (a) the distribution or use of such information would be contrary to law or regulations, or (b) BNP Paribas or a BNP Paribas affiliate would become subject to new or additional legal or regulatory requirements.

BNP Paribas is incorporated in France with Limited Liability. Registered Office 16 boulevard des Italiens, 75009 Paris. BNP Paribas Securities Corp., an affiliate of BNP Paribas, is a U.S. registered broker-dealer and a member of FINRA, the NYSE and other principal exchanges.

© BNP Paribas, All Rights Reserved.

THIS DOCUMENT IS FOR THE GENERAL INFORMATION OF BNP PARIBAS'S CLIENTS AND IS A GENERAL SOLICITATION OF DERIVATIVES BUSINESS FOR THE PURPOSES OF, AND TO THE EXTENT IT IS SUBJECT TO, §§ 1.71 AND 23.605 OF THE U.S. COMMODITY EXCHANGE ACT.

